





International Congress of Parkinson's Disease and Movement Disorders®

NICE, FRANCE SEPTEMBER 22-26, 2019



Table of Contents

Welcome to Hong Kong	2
About MDS	3
Floor Plan	5
CME Information	6
Abstract Information	7
Poster Session Schedule (listed by abstract number)	8
Poster Session Schedule (listed alphabetically by abstract category)	9
Guided Poster Tour Schedule1	0
MDS Pavilion 1	1

12
13
14
14
15
19
23
27
28
29

Download the Free MDS International Congress App! https://crowd.cc/s/1fQCg

Search for MDS Congress





Leave your paper program behind! The MDS International Congress app is your complete resource for:

- Scientific Program
- Abstracts
- Session Evaluations
- · Poster Schedules
- Speaker Information

Sponsored by





Welcome to Hong Kong

Dear Colleagues,

On behalf of the International Parkinson and Movement Disorder Society (MDS), we are pleased to formally welcome you to the International Congress of Parkinson's Disease and Movement Disorders ® from October 5-9, 2018.

Hong Kong has a reputation of being a city of charm with a mix of tradition, cultural diversity and sophistication. It offers spectacular scenery and a skyline that has been regarded as the biggest visual impact of all world cities.

Each year, the International Congress attracts delegates from around the world who come to learn about the latest research and perspectives, to listen to world renowned speakers, and to be exposed to the most up-to-date information in the field of Movement Disorders. Once again, this year's International Congress promises to bring new ideas and unparalleled networking opportunities.

With kind regards,



Churchyher Street

Christopher Goetz
President, International Parkinson and Movement Disorder Society, 2017-2019

Buz Jinnah Chair, Congress Scientific Program Committee, 2017–2019



M&

Beomseok Jeon Co-Chair, Congress Scientific Program Committee, 2018



Vincent Mok Co-Chair, Congress Scientific Program Committee, 2018



About MDS

The International Parkinson and Movement Disorder Society (MDS) is a professional society of clinicians, scientists, and other healthcare professionals who are interested in Parkinson's disease, related neurodegenerative and neurodevelopmental disorders, hyperkinetic movement disorders, and abnormalities in muscle tone and motor control.

PURPOSE, MISSION AND GOALS

Purpose:

The objective and mission of the Society shall be to advance the neurological sciences pertaining to movement disorders; to improve the diagnosis and treatment of patients; to operate exclusively for scientific, scholarly and educational purposes; to encourage research; to provide forums, such as medical journals, scientific symposia and International Congresses, for sharing ideas and for advancing the related clinical and scientific disciplines; to encourage interest and participation in the activities of the Society among healthcare and allied professionals and scientists; and to collaborate with other related professional and lay organizations.

Mission and Goals:

To disseminate knowledge about movement disorders by:

- Providing educational programs for clinicians, scientists and the general public designed to advance scientific and clinical knowledge about movement disorders
- Sponsoring International Congresses and Symposia on movement disorders
- Collaborating with other international organizations and lay groups
- Publishing journals, videotapes and other collateral materials committed to high scientific standards and peer review

To promote research into causes, prevention and treatment of movement disorders by:

- Using the Society's influence and resources to enhance support for research
- Facilitating the dissemination of information about research
- Encouraging the training of basic and clinical scientists in Movement Disorders and related disorders

For the purposes of favorably affecting the care of patients with movement disorders, the Society will provide expertise, advice and quidance to:

- Regulatory agencies to assist them in the approval process of safe and effective therapeutic interventions
- The public (media) and patient support groups by informing them of new research and therapeutic advances
- Governments to assist them in the development of policies that affect support of research and patient care
- Educational efforts to assist in developing standards of training in the specialty

MDS OFFICERS (2017-2019)



President Christopher Goetz, USA



President-Elect Claudia Trenkwalder, *Germany*



Secretary
Susan Fox, Canada



Secretary-Elect Bastiaan Bloem, *Netherlands*



Treasurer Victor Fung, *Australia*



Treasurer-Elect Louis Tan, *Singapore*



Past-President
Oscar Gershanik, *Argentina*

About MDS

MDS INTERNATIONAL EXECUTIVE COMMITTEE

Charles Adler, USA
Daniela Berg, Germany
Shengdi Chen, People's Republic of China
Carlos Cosentino, Peru
Joaquim Ferreira, Portugal
Jeffrey Kordower, USA
Mayela Rodriguez Violante, Mexico
D. James Surmeier, USA
Pille Taba, Estonia
Ryosuke Takahashi, Japan

INTERNATIONAL CONGRESS OVERSIGHT COMMITTEE

Chair: Matthew Stern, USA
Günther Deuschl, Germany
Victor Fung, Australia
Oscar Gershanik, Argentina
Christopher Goetz, USA
Beomseok Jeon, South Korea
Hyder Jinnah, USA
Vincent Mok, Hong Kong
Claudia Trenkwalder, Germany

CONGRESS LOCAL ORGANIZING COMMITTEE

Chair: Vincent Mok Mandy Au-Yeung Anne Yin Yan Chan Danny TM Chan Germaine Hiu Fai Chan Nelson Yuk-Fai Cheung

Ya Ke

Claire Ka Yee Lau

Michael WY Lee

Margaret KY Mak

Shirley YY Pang

Tak Lap Poon

Kin Lun Tsang

Jonas Yeung

Helen LK Yip

Ken KL Yung

Barong Zhang

Xian Lun Zhu

CONGRESS SCIENTIFIC PROGRAM COMMITTEE

Chair: Hyder Jinnah, *USA*Co-Chair: Beomseok Jeon, *South Korea*Co-Chair: Vincent Mok, *Hong Kong*Roongroj Bhidayasiri, *Thailand*Vincenzo Bonifaati, *Netherlands*M. Angela Cenci Nilsson, *Sweden*Shengdi Chen, *People's Republic of China*Jean-Christophe Corvol, *France*

Steven Frucht, USA
Emilia Gatto, Argentina
Christopher Goetz, USA
Jennifer Goldman, USA
Etienne Hirsch, France

Roland Dominic Jamora, *Philippines*

Han-Joon Kim, *South Korea* Vladimir Kostic, *Serbia* Shen-Yang Lim, *Malaysia* Irene Litvan, *USA*

Karen Marder, USA Wassilios Meissner, France

Elena Moro, France

Alice Nieuwboer, Belgium

Maria Stamelou, *Greece*Matthew Stern, *USA*

Antonio Strafella, Canada

Carolyn Sue, Australia

Ryosuke Takahashi, *Japan*

Helio Teive, *Brazil*

Claudia Trenkwalder, *Germany* Marie Vidailhet, *France*

PAST-PRESIDENTS

2015-2017	Oscar Gershanik, <i>Argentina</i>
2013-2015	Matthew Stern, USA
2011-2013	Günther Deuschl, Germany
2009-2011	Philip Thompson, Australia
2007-2009	Anthony Lang, <i>Canada</i>
2005-2006	Andrew Lees, United Kingdom
2003-2004	C. Warren Olanow, USA
2001-2002	Werner Poewe, Austria
1999-2000	Mark Hallett, USA
1997-1998	Eduardo Tolosa, <i>Spain</i>
1995-1996	Joseph Jankovic, <i>USA</i>
1991-1994	C. David Marsden, United Kingdom
1988-1991	Stanley Fahn, <i>USA</i>

INTERNATIONAL MEDICAL SOCIETY FOR MOTOR DISTURBANCES PAST-PRESIDENTS

1993-1994	C. Warren Olanow, USA
1991-1992	Bastian Conrad, Germany
1989-1990	Mark Hallett, <i>USA</i>
1987-1988	Mario Manfredi, <i>Italy</i>
1985-1986	C. David Marsden, United Kingdom

MDS INTERNATIONAL SECRETARIAT

International Parkinson and Movement Disorder Society 555 East Wells Street, Suite 1100

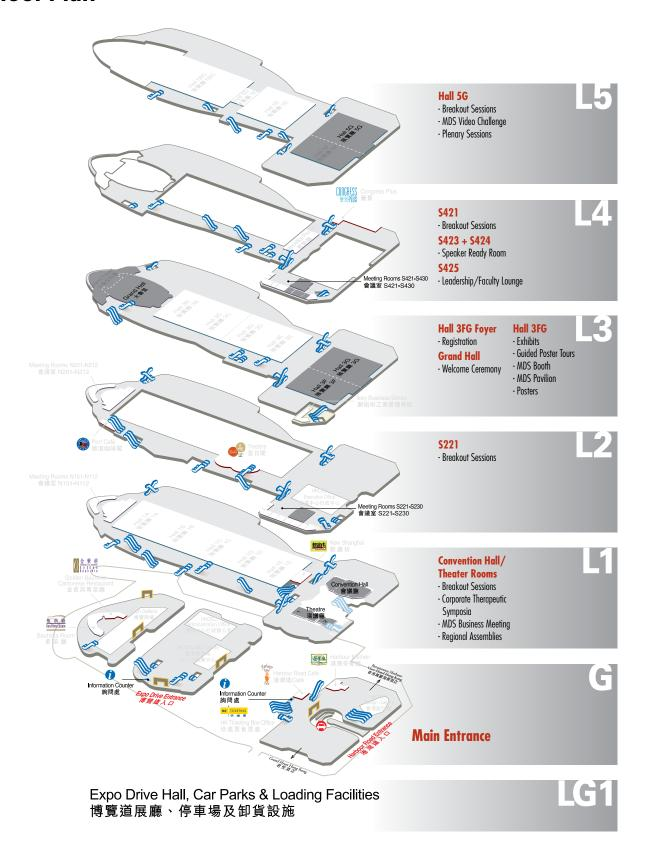
Milwaukee, WI 53202-3823 USA

Tel: +1 414-276-2145 Fax: +1 414-276-3349

E-mail: info@movementdisorders.org Website: www.movementdisorders.org



Floor Plan



CME Information

Target Audience

Clinicians, researchers, post-doctoral fellows, medical residents, medical students, allied health professionals with an interest in current clinical trends and approaches for diagnosis and treatment of movement disorders.

Objectives

- Evaluate the pharmacological and non-pharmacological management options available for Parkinson's disease and other movement disorders
- 2) Discuss the diagnostic approaches and tools available for Parkinson's disease and other movement disorders
- Describe the pathogenesis and neurobiology of Parkinson's disease and other movement disorders

Satisfactory Completion

Participants must complete an evaluation to receive a certificate of continuing medical education credit. Your chosen sessions must be attended in their entirety. Partial credit of individual sessions is not available.

Accreditation Statement

In support of improving patient care, this activity has been planned and implemented by Amedco and the International Parkinson and Movement Disorder Society. Amedco is jointly accredited by the American Council for Continuing Medical Education (ACCME), the Accreditation Council for Pharmacy Education (ACPE), and the American Nurses Credentialing Center (ANCC), to provide continuing education for the healthcare team.

Credit Designation Statement

Amedco designates this live activity for a maximum of 29.50 *AMA PRA Category 1 Credits*™. Physicians should claim only the credit commensurate with the extent of their participation in the activity.

Faculty Disclosures

All individuals in control of content for the MDS International Congress are required to disclose all relevant financial relationships. Disclosure information is available online at www.mdscongress.org and via the MDS International Congress app.

Evaluations

Evaluations are considered part of the course. All evaluations need to be completed by October 12, 2018. Evaluations can be done in the MDS International Congress App and online at https://event.crowdcompass.com/hongkong2018

Claiming CME

Please visit www.mdscongress.org to claim CME for this activity. When the requested fields are completed, a CME certificate will be provided to you via e-mail. Please be advised: International Congress CME must be claimed by November 15, 2018. Please contact education@movementdisorders.org with any questions.



Abstract Information

Abstract Publication

All regular accepted abstracts are published as a supplement to the *Movement Disorders* journal and are available utilizing a searchable feature on the International Congress website, www.mdscongress.org/Congress-2018/Abstracts.htm, as of October 5, 2018. Please also visit www.movementdisorders.org to download a PDF of accepted abstracts from the *Movement Disorders* journal.

All registered International Congress delegates will receive the published abstracts on a USB, available for pickup in the registration area.

Late-Breaking Abstracts and MDS Study Group Abstracts are published as an online supplement on the 2018 International Congress website, www.mdscongress.org/Congress-2018/Abstracts.htm. These abstracts are available for download as of October 5, 2018.

Guided Poster Tours

Guided Poster Tours give groups of delegates an opportunity to hear discussion on a select group of abstracts in several sub-categories.

Abstracts selected for a Guided Poster Tour presentation are published as an online supplement on the 2018 International Congress website, www.mdscongress.org/Congress-2018/Abstracts.htm. These abstracts are available for download as of October 5, 2018.

Late-Breaking Abstracts

All accepted Late-Breaking Abstract posters are displayed in Hall 3FG, Saturday - Monday of the International Congress. Late-Breaking Abstract poster presentations will take place Monday, October 8, from 13:15 - 14:45 in Hall 3FG.

MDS Study Group Abstracts

All accepted MDS Study Group Abstract posters are displayed in Hall 3FG, Saturday - Monday throughout the duration of the International Congress. MDS Study Group Abstract poster presentations will take place Monday, October 8, from 13:15 - 14:45 in Hall 3FG.

Poster Sessions

Poster sessions give each delegate an opportunity to view their colleagues' posters on the most current research in the field of Movement Disorders. Authors will be present for 1.5 hours each day to explain their work and answer questions. All accepted abstracts are presented as a poster at the 2018 International Congress.

Basic Science abstracts will be flagged within each category.

Poster sessions are held Saturday - Monday. Posters are available for viewing in Hall 3FG from 9:00-16:00 Saturday and Sunday, and 9:00-15:30 on Monday. Poster session topics and schedules vary by date; please see the complete listing of scheduled poster presentation dates and times starting on page 8.

Advance.
Improve.
Educate.
Collaborate.



Become an Associate Member of MDS

MDS Associate Membership Program

Non-members attending the International Congress have the opportunity to receive membership with MDS absolutely free for a year. Eligible participants will be invited by e-mail in January to apply for free Associate Membership. Interested individuals are encouraged to apply online within 30 days of contact.

 $\textbf{Questions?} \ membership@movement disorders.org$

MDS Benefits Include:

Peer Reviewed Journals: Movement Disorders and Movement Disorders Clinical Practice Quarterly Newsletter: Moving Along

Reduced Course Registration Rates

Online Resources: CME Activities; Streaming Content; Teaching Slides; Training Videos; and a Video Library with over 1,800 searchable videos

Join over 7,000 movement disorders professionals across the globe in working to disseminate knowledge and promote research to advance the field.

www.movementdisorders.org/associate-membership

Poster Session Schedule (listed by abstract number)

All poster sessions will take place in Hall 3FG.

Abstract number	Category	Presentation Date	Presentation Time
1 - 45	Clinical Trials and Therapy in Movement Disorders	Saturday, October 6	13:45 - 15:15
46 - 69	Cognitive Disorders	Saturday, October 6	13:45 - 15:15
70 - 97	Drug-Induced Movement Disorders	Saturday, October 6	13:45 - 15:15
98 - 119	Education in Movement Disorders	Saturday, October 6	13:45 - 15:15
120 - 140	Genetics (Non-PD)	Saturday, October 6	13:45 - 15:15
141 - 142	History	Saturday, October 6	13:45 - 15:15
143 - 151	Myoclonus	Saturday, October 6	13:45 - 15:15
152 - 181	Neuroimaging (Non-PD)	Saturday, October 6	13:45 - 15:15
182 - 201	Neuropharmacology	Saturday, October 6	13:45 - 15:15
202 - 212	Neurophysiology (Non-PD)	Saturday, October 6	13:45 - 15:15
213 - 432	Parkinson's Disease: Clinical Trials, Pharmacology and Treatment	Saturday, October 6	13:45 - 15:15
433 - 445	Pathophysiology (Other Movement Disorders)	Saturday, October 6	13:45 - 15:15
446 - 461	Pediatric Movement Disorders	Saturday, October 6	13:45 - 15:15
462 - 488	Rare Genetic and Metabolic Diseases	Saturday, October 6	13:45 - 15:15
489 - 510	Surgical Therapy: Other Movement Disorders	Saturday, October 6	13:45 - 15:15
511 - 587	Surgical Therapy: Parkinson's Disease	Saturday, October 6	13:45 - 15:15
588 - 593	Therapy in Movement Disorders: Gene and Cell-Based Therapies	Saturday, October 6	13:45 - 15:15
594 - 602	Tics/Stereotypies	Saturday, October 6	13:45 - 15:15
603 - 666	Ataxia	Sunday, October 7	13:45 - 15:15
667 - 686	Choreas (Non-Huntington's Disease)	Sunday, October 7	13:45 - 15:15
687 - 776	Dystonia	Sunday, October 7	13:45 - 15:15
778 - 803	Epidemiology	Sunday, October 7	13:45 - 15:15
805 - 838	Huntington's Disease	Sunday, October 7	13:45 - 15:15
839 - 920	Other	Sunday, October 7	13:45 - 15:15
921 - 1008	Parkinsonism, MSA, PSP (Secondary and Parkinsonism-Plus)	Sunday, October 7	13:45 - 15:15
1009 - 1039	Phenomenology and Clinical Assessment of Movement Disorders	Sunday, October 7	13:45 - 15:15
1040 - 1071	Quality Of Life/Caregiver Burden in Movement Disorders	Sunday, October 7	13:45 - 15:15
1072 - 1088	Restless Legs Syndrome and Other Sleep Disorders	Sunday, October 7	13:45 - 15:15
1089 - 1094	Spasticity	Sunday, October 7	13:45 - 15:15
1095 - 1158	Technology	Sunday, October 7	13:45 - 15:15
1159 - 1216	Tremor	Sunday, October 7	13:45 - 15:15
1217 - 1286	Parkinson's Disease: Cognition	Monday, October 8	13:15 - 14:45
1287 - 1373	Parkinson's Disease: Genetics	Monday, October 8	13:15 - 14:45
1374 - 1514	Parkinson's Disease: Neuroimaging And Neurophysiology	Monday, October 8	13:15 - 14:45
1515 - 1563	Parkinson's Disease: Non-Motor Symptoms	Monday, October 8	13:15 - 14:45
1564 - 1757	Parkinson's Disease: Pathophysiology	Monday, October 8	13:15 - 14:45
1758 - 1795	Parkinson's Disease: Psychiatric Manifestations	Monday, October 8	13:15 - 14:45
1796 - 1818	Rating Scales	Monday, October 8	13:15 - 14:45



Poster Session Schedule (listed alphabetically by abstract category)

All poster sessions will take place in Hall 3FG.

Category	Abstract number	Presentation Date	Presentation Time	
Ataxia	603 - 666	Sunday, October 7	13:45 - 15:15	
Choreas (Non-Huntington's Disease)	667 - 686	Sunday, October 7	13:45 - 15:15	
Clinical Trials and Therapy in Movement Disorders	1 - 45	Saturday, October 6	13:45 - 15:15	
Cognitive Disorders	46 - 69	Saturday, October 6	13:45 - 15:15	
Drug-Induced Movement Disorders	70 - 97	Saturday, October 6	13:45 - 15:15	
Dystonia	687 - 776	Sunday, October 7	13:45 - 15:15	
Education in Movement Disorders	98 - 119	Saturday, October 6	13:45 - 15:15	
Epidemiology	778 - 803	Sunday, October 7	13:45 - 15:15	
Genetics (Non-PD)	120 - 140	Saturday, October 6	13:45 - 15:15	
History	141 - 142	Saturday, October 6	13:45 - 15:15	
Huntington's Disease	805 - 838	Sunday, October 7	13:45 - 15:15	
Myoclonus	143 - 151	Saturday, October 6	13:45 - 15:15	
Neuroimaging (Non-PD)	152 - 181	Saturday, October 6	13:45 - 15:15	
Neuropharmacology	182 - 201	Saturday, October 6	13:45 - 15:15	
Neurophysiology (Non-PD)	202 - 212	Saturday, October 6	13:45 - 15:15	
Other	839 - 920	Sunday, October 7	13:45 - 15:15	
Parkinson's Disease: Clinical Trials, Pharmacology and Treatment	213 - 432	Saturday, October 6	13:45 - 15:15	
Parkinsonism, MSA, PSP (Secondary and Parkinsonism-Plus)	921 - 1008	Sunday, October 7	13:45 - 15:15	
Parkinson's Disease: Cognition	1217 - 1286	Monday, October 8	13:15 - 14:45	
Parkinson's Disease: Genetics	1287 - 1373	Monday, October 8	13:15 - 14:45	
Parkinson's Disease: Neuroimaging and Neurophysiology	1374 - 1514	Monday, October 8	13:15 - 14:45	
Parkinson's Disease: Non-Motor Symptoms	1515 - 1563	Monday, October 8	13:15 - 14:45	
Parkinson's Disease: Pathophysiology	1564 - 1757	Monday, October 8	13:15 - 14:45	
Parkinson's Disease: Psychiatric Manifestations	1758 - 1795	Monday, October 8	13:15 - 14:45	
Pathophysiology (Other Movement Disorders)	433 - 445	Saturday, October 6	13:45 - 15:15	
Pediatric Movement Disorders	446 - 461	Saturday, October 6	13:45 - 15:15	
Phenomenology and Clinical Assessment of Movement Disorders	1009 - 1039	Sunday, October 7	13:45 - 15:15	
Quality Of Life/Caregiver Burden in Movement Disorders	1040 - 1071	Sunday, October 7	13:45 - 15:15	
Rare Genetic and Metabolic Diseases	462 - 488	Saturday, October 6	13:45 - 15:15	
Rating Scales	1796 - 1818	Monday, October 8	13:15 - 14:45	
Restless Legs Syndrome and Other Sleep Disorders	1072 - 1088	Sunday, October 7	13:45 - 15:15	
Spasticity	1089 - 1094	Sunday, October 7	13:45 - 15:15	
Surgical Therapy: Other Movement Disorders	489 - 510	Saturday, October 6	13:45 - 15:15	
Surgical Therapy: Parkinson's Disease	511 - 587	Saturday, October 6	13:45 - 15:15	
Technology	1095 - 1158	Sunday, October 7	13:45 - 15:15	
Therapy in Movement Disorders: Gene and Cell-Based Therapies	588 - 593	Saturday, October 6	13:45 - 15:15	
Tics/Stereotypies	594 - 602	Saturday, October 6	13:45 - 15:15	
Tremor	1159 - 1216	Sunday, October 7	13:45 - 15:15	

Guided Poster Tour Schedule

*Guided Poster Tours will be begin at the poster number listed below. All tours take place in Hall 3FG.

SATURDAY, OCTOBER 6 13:45 - 15:15		
GPT#	Meet at Poster:	Abstract Category
GPT 1	Poster #5	Clinical Trials and Therapy in Movement Disorders
GPT 2	Poster #251	Parkinson's Disease: Clinical Trials, Pharmacology and Treatment
GPT 3	Poster #512	Surgical Therapy: Parkinson's Disease
		SUNDAY, OCTOBER 7 13:45 - 15:15
GPT#	Meet at Poster:	Abstract Category
GPT 4	Poster #618	Ataxia
GPT 5	Poster #691	Dystonia
GPT 6	Poster #681	Choreas (Non-Huntington's Disease) and Huntington's Disease
GPT 7 Poster #927		Parkinsonism, MSA, PSP (Secondary and Parkinsonism-Plus)
GPT 8 Poster #1096		Technology
GPT 9 Poster #1169		Tremor
		MONDAY, OCTOBER 8 13:15 - 14:45
GPT#	Meet at Poster:	Abstract Category
GPT 10	Poster #1299	Parkinson's Disease: Genetics
GPT 11	Poster #1376	Parkinson's Disease: Neuroimaging and Neurophysiology
GPT 12	Poster #1531	Parkinson's Disease: Non-Motor Symptoms
GPT 13	Poster #1663	Parkinson's Disease: Pathophysiology



MDS Pavilion

The MDS Pavilion is MDS' interactive presentation space designed to provide International Congress attendees with a comfortable atmosphere while presenting valuable information regarding the Society. Learn about various MDS initiatives and programs, gain MDS-expert advice, and discover ways to get involved with MDS. These are Non-CME educational opportunities.

The MDS Pavilion will be located in Hall 3FG.

SATURDAY, OCTOBER 6

LIVE Demo: How to Initiate a Movement Disorders Exam 10:00 – 10:30

Presenters: Stanley Fahn, USA

Kapil Sethi, USA

MDS Experts will provide useful tips and advice to make the most out of your patient exam time.

Neuroscience in the Clinic: Research in a Combination Environment 13:15 – 13:45

Presenters: Cynthia Comella, USA

Hyder Jinnah, USA

MDS Experts will discuss best practices for integrating research into clinical applications.

Journal Editors Guide: How to Submit a Paper and Get it Accepted in *Movement Disorders* 15:00 – 15:30

Presenters: Kailash Bhatia, United Kingdom

Marcello Merello, *Argentina*José Obeso, *Spain*A. Jon Stoessl, *Canada*

MDS Journal Editors will provide step-by-step instructions and advice to get a paper published in the MDS Journals.

SUNDAY, OCTOBER 7

Becoming a Movement Disorder Specialist: Steps and Advice for Fellows and Young Researchers 12:30 – 12:45

Presenters: Shilpa Chitnis, USA

Michael Okun, USA

MDS Experts will provide useful advice and answer questions about next steps for becoming a movement disorder specialist.

> Gain Tips and Advice on Advancing Your Career Within the Field of Movement Disorders. The MDS Roadmap: Personalizing Your MDS

Experience 13:15 – 13:45

Presenters: Brandon Barton, USA Oscar Gershanik, Argentina

Learn how the MDS Roadmap can help personalize your educational experience and drive career goals.

MONDAY, OCTOBER 8

Young Members Group 9:30 – 10:00

Presenter: Miryam Carecchio, Italy

Learn about the MDS Young Members Group and MDS young delegate offerings.

Multidisciplinary Care: Patient Wellness 12:00 – 12:30

Presenters: Bastiaan Bloem, Netherlands Hanneke Kalf, Netherlands

Victor McConvey, Australia

Discuss the importance of patient diet, exercise and self-care practices as essential management tools.

Technology in the
Diagnosis, Monitoring,
and Management of
Movement Disorders: The
2018 International Congress
Theme in Action
14:00 – 14:30

Presenters: Alberto Espay, USA

Walter Maetzler, Germany

Review some of the 2018 International Congress

Themed Session key learnings.

The MDS Pavilion is made possible by the financial support of Zambon.

International Congress Session Definitions

Blue Ribbon Highlights

This session provides a critical review of the best poster presentations by a panel of experts, highlighting the relevance, novelty and quality of both clinical and basic research presented by the delegates.

Controversies

This Plenary Session is designed to involve all International Congress attendees. Content is prepared to stimulate interest and debate among a panel of experts. Views from several angles will be addressed as discussion of pre-selected "hot" topics will be open for debate among the panelists.

Parallel Sessions

These concurrent sessions provide an in-depth report of the latest research findings, state-of-the-art treatment options, as well as a discussion of future strategies. Parallel sessions will have evidence-based components and incorporate the "hot" issues in Parkinson's disease and other movement disorders.

Plenary Sessions

These sessions provide a broad overview of the latest clinical and basic science research findings and state-of-the-art information.

Skills Workshops

These clinic-based training sessions provide an educational illustration of clinical techniques and treatment procedures through demonstrations utilizing patient videotapes and proper equipment to further develop practitioners' skills and knowledge within the field of treatment of movement disorders.

Teaching Courses

These educational programs provide up-to-date information focused on a single topic. The sessions highlight both the clinical and basic science of topics of relevance to Movement Disorder specialists. The sessions are unique in providing a syllabus that includes a review of the topic and the presentation slides. In addition, these programs provide ample time for questions and a discussion period at the conclusion of the presentations.

Therapeutic Plenary Sessions

These sessions provide the latest information regarding the scientific and clinical evidence supporting treatment options for Parkinson's disease and other movement disorders.

Video Sessions

Designed to provide a broad overview of related movement disorders, the video sessions will focus on the phenomenology covering the many different kinds of movement disorders affecting the population today.

INTERNATIONAL CONGRESS NON-CME EDUCATIONAL SESSIONS

Corporate Therapeutic Symposia

These company-based informational sessions provide attendees with non-CME educational opportunities to learn the latest in therapeutics.

Guided Poster Tours

Guided Poster Tours give small groups of delegates an opportunity to hear discussion on a select group of abstracts in several sub-categories.

MDS Video Challenge

The goal of this session is for attendees to learn from a series of unusual patients and observe how senior experts approach a challenging case. A world-renowned panel of Movement Disorders experts guide attendees through these unique Movement Disorder cases as they are presented by representatives from Movement Disorder Centers around the world.

Poster Sessions

Poster sessions give each delegate an opportunity to view their colleagues' posters on the most current research in the field of Movement Disorders. Authors are present for 90 minutes each day to explain their work and answer questions.

INTERNATIONAL CONGRESS FACULTY ROLES

Speaker / Presenter: Creates and delivers the presentation materials, and participates in the dialogue of the session.

Chair: Facilitates the learnings of the session, ensures that learning objectives are met during the presentation(s), and engages the learners as needed.

Liaison: Develops the session from the onset and provides guidance to ensure that the overall objectives are met.

2018 INTERNATIONAL CONGRESS THEME

At each annual International Congress, the Congress Scientific Program Committee selects a theme that is highlighted throughout the meeting. This year's theme, *Technology in the Diagnosis, Monitoring, and Management of Movement Disorders,* will be showcased in two Plenary Sessions, six Parallel Sessions, one Skills Workshop, one Teaching Course, and one Video Session. International experts will serve as faculty, and the meeting participants can elect to attend any or all of these sessions. Themed sessions are designated in the program with ...



International Congress Schedule-at-a-Glance

	Friday, 0	October 5	Saturday, October 6	Sunday, October 7		Monday, October 8	Tuesday, October 9
8:00 8:30 9:00		lenary Session -10:00	Plenary Session (Presidential Lectures) 8:00 - 10:00	Plenary Session 8:00 - 9:30		Plenary Session 8:00 - 9:30	Plenary Session 8:00 - 9:30
9:30				Break	MDS Business Meeting	Break 9:30 - 10:00	Break 9:30 - 10:00
10:00		Assemblies -11:00	Break 10:00 - 10:30	9:30 - 10:30	9:30 - 10:30		Controversies 10:00 - 11:00
11:00	Therapeutic P	lenary Session	Plenary Session 10:30 - 12:30	Plenary Session (Grand Rounds) 10:30 - 12:30		Plenary Session 10:00 - 12:00	Blue Ribbon Highlights 11:00 - 12:00
12:00		- 13:00				Break 12:00 - 12:15	End
12:30			Break 12:30 - 12:45	Break 12	:30 - 12:45	Guided Poster Tours 12:15 - 13:15	
13:00	Break	Corporate Therapeutic	Corporate Therapeutic Symposia 12:45 - 13:45		peutic Symposia - 13:45		
14:00	13:00 - 14:30 Symposia 13:15 - 14:15		Break/ Guided Poster Tours/ Poster Sessions			Break/ Guided Poster Tours/ Poster Sessions 13:15 - 14:45	
14:30			13:45 - 15:15		- 15:15	Break 14:45 - 15:00	
15:00						DIEdk 14.43 - 13.00	
15:30	Therapeutic Plenary Session 14:30 - 16:30		Break 15:15 - 15:30		:15 - 15:30	Parallel Sessions/Teaching Courses 15:00 - 17:00	
16:30	Break 16:30 - 17:00		Parallel Sessions/ Teaching Courses 15:30 - 17:30		Teaching Courses - 17:30		
17:00						Break 17:00 - 17:30	
17:30	Therapeutic Plenary Session 17:00 - 19:00		Break 17:30 - 18:00		eak - 18:00		
18:00						Skills Workshops/ Video Sessions 17:30 - 19:00	
18:30			Skills Workshops/Video Sessions 18:00 - 19:30		s/Video Sessions - 19:30	17.50	
19:00	Break 19:00 - 19:30						
19:30 20:00 20:30	Welcome Ceremony 19:30 - 21:30				MDS Video Challenge 19:00 - 22:00		
21:00							

Friday, October 5, 2018

1101 Therapeutic Plenary Session Update on Management Strategies for Parkinson's Disease 8:00 - 10:00 Location: Hall 5G

Chairs: Shengdi Chen, People's Republic of China Alice Nieuwboer, Belgium

8:00 Early Pharmacologic Management Olivier Rascol, *France*

8:40

Role of Rehabilitation and

Colleen Canning, Australia

9:20 Later Stage Parkinson's Disease Anthony Lang, *Canada*

Recommended Audience: Basic scientists, Clinical academicians, Non-physician Health Professionals, Practitioners, Students/ Residents/Trainees

At the conclusion of this session, participants should be better able to:

- 1. Discuss management in early Parkinson's disease including potential disease modifying strategies
- 2. Review current role of rehabilitation and exercise including physical, occupational and speech therapies
- Describe management strategies for advanced
 Parkinson's disease, including invasive interventions
 CSPC Liaison: Roland Dominic Jamora, *Philippines*

MDS-AOS Regional Assembly 10:00 – 11:00

Location: Convention Hall A
All delegates from Asia and Oceania are encouraged to attend.

MDS-ES Regional Assembly

10:00 - 11:00

Location: Convention Hall B

All delegates from Europe are encouraged to attend.

MDS-PAS Regional Assembly

10:00 - 11:00

Location: Convention Hall C

All delegates from Pan America are encouraged to attend.

1102 Therapeutic Plenary Session

Update on Management Strategies for Dystonia and Tremor

11:00 - 13:00

Location: Hall 5G

Chairs: Marina De Koning-Tijssen, *Netherlands*Jonas Hon Ming Yeung, *Hong Kong*

Therapeutic Plenary Session, cont.Pharmacologic Management of

Dystonia and Tremor: An Under-Utilized Approach?

Tiago Mestre, Canada

11:40 Botulinum Toxin for Dystonia and Tremor: Old Standards and New Opportunities

Raymond Rosales, Philippines

12:20 Surgical Intervention for Dystonia and Tremor: Past, Present and Future

Jens Volkmann, Germany

Recommended Audience: Basic scientists, Clinical academicians, Non-physician Health Professionals, Practitioners, Students/Residents/Trainees

At the conclusion of this session, participants should be better able to:

- Select a management strategy for pharmacologic treatment of dystonia and tremor
- 2. Recognize and apply botulinum toxin as a treatment for dystonia and tremor
- 3. Evaluate and select candidates with dystonia and tremor for surgical intervention

CSPC Liaison: Steven Frucht, USA

1103 Therapeutic Plenary Session

Update on Management Strategies of Hyperkinetic Movement Disorders: Tics, Myoclonus, and Restless Legs Syndrome 14:30 – 16:30

Location: Hall 5G Chairs: Raymond Rosales, *Philippines* Claudia Trenkwalder, *Germany*

14:30 Update on the Management Strategy of Tics: Differential Diagnosis and New Therapeutic Approaches

Andreas Hartmann, France

15:10 Update on the Management Strategy of Myoclonus: Common and Rare Causes and New Therapeutic Approaches

Marina De Koning-Tijssen, Netherlands

15:50 Update on Restless Legs Syndrome: Pathophysiological Concepts and Evidenced Based Therapy

Juliane Winkelmann, Germany

Recommended Audience: Basic scientists, Clinical academicians, Non-physician Health Professionals, Students/Residents/Trainees

1103 Therapeutic Plenary Session, cont.

At the conclusion of this session, participants should be better able to:

- 1. Describe the differential diagnosis of tic disorders and new treatment approaches
- 2. Explain common and rare causes of myoclonus and options available for treatment
- 3. Outline the pathogenesis of restless legs syndrome and its evidenced based therapy

CSPC Liaison: Claudia Trenkwalder, Germany

1104 Therapeutic Plenary Session

Update on Neurosurgical Management of Movement Disorders 17:00 – 19:00

Location: Hall 5G
Chairs: Danny Chan, Ho

Chairs: Danny Chan, Hong Kong Elena Moro, France

17:00 Deep Brain Stimulation Surgery for Movement Disorders: Where

Do We Stand

Patricia Limousin, *United Kingdom*17:40 Current Role of Lesions in the Management of Movement

Disorders
José Obeso, Spain

18:20 Current Trends and New Horizons in Neurosurgery for Movement Disorders

Andres Lozano, Canada

Recommended Audience: Basic scientists, Clinical academicians, Non-physician Health Professionals, Practitioners, Students/Residents/Trainees

At the conclusion of this session, participants should be

- 1. Summarize the current state of the art in the treatment of movement disorders with DBS
- 2. Identify advantages and disadvantages of lesion-based therapies for movement disorders
- Describe the most recent advances in DBS surgery for movement disorders

CSPC Liaison: Elena Moro, France

Welcome Ceremony

19:30 - 21:30

Location: Grand Hall



2101	Plenary Session
	Presidential Lectures
	8:00 – 10:00

Location: Hall 5G

Christopher Goetz, USA Chairs: Claudia Trenkwalder, Germany

Stanley Fahn Lecture: Dystonia 8:00 or Dystonias: Hybrid Wonder and

Mystery

Marie Vidailhet, France

Recommended Audience: Basic scientists, Clinical academicians, Non-physician Health Professionals, Practitioners, Students/ Residents/Trainees

At the conclusion of this session, participants should better be able to:

Illustrate and conceptualize dystonia as a complex network disorder with clinical diversity and expanding boundaries. Appraise lessons from clinical experience and treatment approaches to gain perspective of new treatment modalities based on insight into pathophysiology.

9:00 Junior Lecture Awards

> Stefan Lang, Canada Elie Matar, Australia

Seyed-Mohammad Fereshtehnejad, Canada

9:30 C. David Marsden Lecture: 3D Human Brain Organoids: Towards a Better Disease Model

Eng-King Tan, Singapore

At the conclusion of this session, participants should be better able to:

Recognize the limitations of current invitro and invivo models of Parkinson's disease, evaluate the concepts and challenges in the generation of 3D human brain organoids, and review the potential applications of 3D human brain organoids in medical disease including Parkinson's disease

CSPC Liaison: Hyder Jinnah, USA

The MDJ Paper of the Year and Honorary Member Awards will also be presented at the beginning of this session.

Themed Plenary Session Modulation of Gene

Expression and Neurodegenerative **Movement Disorders**

10:30 - 12:30

Location: Hall 5G Chairs:

10:30

Christine Klein, Germany

Baorong Zhang, People's Republic of China Overview of Epigenetics and Its Impact on Neurodegeneration

Tiago Outeiro, Germany

Overview of Non-Coding Genetic 11:10 Elements and Their Impact on Neurodegeneration

Menno Creyghton, Netherlands

Therapeutic Implications of 11:50 Epigenetic and Non-Coding **Modulatory Elements**

Wim Mandemakers, Netherlands

Recommended Audience: Basic scientists, Clinical academicians, Non-physician Health Professionals, Practitioners, Students/ Residents/Trainees

At the conclusion of this session, participants should be better able to:

- 1. Describe the basic principles of epigenetics and their possible implications for neurodegeneration (including pathogenesis, biomarkers, and therapeutic targets)
- 2. Summarize current knowledge on the role of non-coding genetic sequences in the pathogenesis of Parkinson's disease (cis-regulatory DNA elements, genetic enhancers, non-coding RNAs)
- 3. Discuss the therapeutic potential of manipulating epigenetic mechanisms and non-coding genetic elements for neurodegenerative diseases

CSPC Liaison: Vincenzo Bonifati, Netherlands

Guided Poster Tours

13:45 - 15:15

Guided Poster Tour 1: Clinical Trials and Therapy in Movement

Disorders

Guided Poster Tour 2: Parkinson's

Disease: Clinical Trials,

Pharmacology and Treatment Guided Poster Tour 3: Surgical Therapy: Parkinson's Disease

Location: Hall 3FG

Poster Session

13:45 - 15:15

Abstract Numbers: 1 - 602

Hall 3FG Location:

2203 Parallel Session 4



Ethical Issues and Novel Technologies for the **Practicing Clinician** 15:30 - 17:30

Location: Room S421

Beomseok Jeon, South Korea Chairs: Kapil Sethi, USA

Ethical Issues in Movement 15:30

Disorders

Wolfgang Oertel, Germany

16:10 Ethical Issues with Genetic Testing in the Next Generation Sequencing Era

Christine Klein, Germany

The Role of the Clinician In the 16:50 Era of Advanced Diagnostic

Testing

Beomseok Jeon, South Korea

Recommended Audience: Basic scientists, Clinical academicians, Non-physician Health Professionals, Practitioners, Students/ Residents/Trainees

At the conclusion of this session, participants should be better able to:

- 1. Discuss basic ethical issues relevant to the management of patients with movement disorders
- 2. Describe the ethical concerns with genetic testing in the next generation sequencing era
- 3. Describe the ethical concerns for advanced diagnostic testing in the diagnosis and management of movement disorders

CSPC Liaison: Beomseok Jeon, South Korea

2204	Parallel Session (TICKET)
	Novel Technology-Based Therapies on the Horizon 15:30 – 17:30
Location: Chairs:	Hall SG Olivier Rascol <i>, France</i> Don Cleveland <i>, USA</i>
15:30	Active and Passive Immunization for Parkinson's Disease and Other Proteinopathies

16:10 Gene Editing and Gene Silencing for Huntington's Disease and Other Genetic Disorders

Don Cleveland, USA

Werner Poewe, Austria

16:50 Enhancing Clearance of Pathological Proteins in Parkinson's Disease and Other Proteinopathies

Seung-Jae Lee, South Korea

Recommended Audience: Basic scientists, Clinical academicians, Practitioners, Students/Residents/Trainees

At the conclusion of this session, participants should be better able to:

- Describe the rationale and current status of immune therapy for Parkinson's disease and other neurodegenerative disorders that involve abnormal protein accumulation
- Describe the rationale and current status of novel genetic technologies for treatment of inherited neurological disorders
- Describe the rationale and potential for modulating protein clearance mechanism such as autophagy for treatment of Parkinson's disease and related disorders involving abnormal protein accumulation

CSPC Liaison: Hyder Jinnah, USA

2205 Parallel Session TICKET

New Insights in Dystonia: Genetics, Anatomy, and

Neurophysiology 15:30 – 17:30

Location: Theatre 2
Chairs: Mark Hallett, USA
Hyder Jinnah, USA
15:30 Genetics

Katja Lohmann, Germany

16:10 Neuroanatomical Perspective

Ellen Hess, USA

16:50 Neurophysiology Angelo Quartarone, *Italy*

Recommended Audience: Basic scientists, Clinical academicians

2205 Parallel Session TICKET, cont.

At the conclusion of this session, participants should be better able to:

- 1. Summarize different genes that are relevant in dystonia
- 2. Describe anatomical and pathological findings associated with dystonia
- Identify physiological and network changes in the CNS associated with dystonia

CSPC Liaison: Vladimir Kostic, Serbia

206 Parallel Session TICKET

What's New in Genetics of Movement Disorders 15:30 – 17:30

Location: Theatre 1
Chairs: Nobutaka Hattori, Japan
Baorong Zhang, People's Republic of China
15:30 Parkinson's Disease and
Parkinsonism
Vincenzo Bonifati, Netherlands
16:10 Hyperkinetic Movement

Disorders
Carolyn Sue, Australia
16:50 Genetic Testing in the Next-

Generation Sequencing Era Martha Nance, USA

Recommended Audience: Basic scientists, Clinical academicians, Non-physician Health Professionals, Practitioners, Students/Residents/Trainees

At the conclusion of this session, participants should be better able to:

- Summarize recently identified genes related to Parkinson's disease and Parkinsonism
- Summarize recently identified genes related to dystonia, tremor paroxysmal movement disorders, and others
- 3. Discuss current genetic testing methods for the diagnosis of movement disorders

CSPC Liaison: Vincenzo Bonifati, Netherlands

2207 Parallel Session TICKET

Evolution of Movement Disorders in the Pediatric Population

15:30 - 17:30

Location: Room S221

Chairs: Roland Dominic Jamora, *Philippines* Yoshiko Nomura, *Japan*

15:30 A Practical Approach to the Diagnosis of Movement Disorders in Children

Yoshiko Nomura, Japan

Parallel Session TICKET, cont.
 16:10 The Spectrum of Childhood Movement Disorders and Their Evolution to Adulthood Jennifer Friedman, USA
 16:50 Crossing Barriers: Transitioning From Pediatric Care to Adult Care Eavan McGovern, France Emmanuel Roze, France

Recommended Audience: Basic scientists, Clinical academicians, Practitioners, Students/Residents/Trainees

At the conclusion of this session, participants should be better able to:

- 1. Describe a practical approach to the diagnosis of movement disorders in children
- 2. Recognize the spectrum of pediatric movement disorders and their evolution to adulthood
- Describe the problems associated with transitioning from pediatric to adult neurology care
 CSPC Liaison: Roland Dominic Jamora, *Philippines*

2208 Parallel Session TICKET

Late Breaking News in Movement Disorders 15:30 – 17:30

..

Location:	Convention Hall B
Chairs:	Michael Okun, USA
	Ryosuke Takahashi, <i>Japan</i>
15:30	IPS Cells: An Old and New
	Approach for Understanding and Treating Movement Disorders?
	Ryosuke Takahashi, <i>Japan</i>
16:10	GBA Mutations: A Basis for
	Individualized Therapy in
	Parkinson's Disease?
	Nir Giladi, <i>Israel</i>
16:50	Can Understanding LRRK2 Lead
	to New Therapies?
	Chin-Hsien Lin, Taiwan

Recommended Audience: Basic scientists, Clinical academicians, Practitioners, Students/Residents/Trainees

At the conclusion of this session, participants should be better able to:

- Explain the potential role of IPS cells for understanding and treating Parkinson's disease
- Identify recent progress in linking GBA mutations to disease mechanisms and their implication for treatment trials
- Describe approaches for disease modifying therapy in PD with LRRK2 as target for therapeutic trials CSPC Liaison: Claudia Trenkwalder, Germany

16



Teaching Course TICKET
Gait Abnormalities in Movement Disorders 15:30 – 17:30
Convention Hall A Bastiaan Bloem, <i>Netherlands</i> Barry Snow, <i>New Zealand</i>
How to Examine Gait and Balance John Nutt, USA
Gait Problems in Parkinsonism and Frontal Lobe Gait Disorders Simon Lewis, <i>Australia</i>
Gait Problems in Hyperkinetic Movement Disorders Alfonso Fasano, <i>Canada</i>

Recommended Audience: Clinical academicians, Non-physician Health Professionals, Practitioners, Students/Residents/Trainees

At the conclusion of this session, participants should be better able to:

- Review the clinical features of normal gait and to recognize key abnormalities according to the level of neurological system affected ('higher, middle, lower order gait disorders')
- 2. Describe gait disorders seen in Parkinsonian disorders and frontal lobe gait disorders
- Describe gait disorders seen in other movement disorders such as ataxia, chorea, and dystonia CSPC Liaison: Alice Nieuwboer, Belgium

2310 Teaching Course TICKET

Movement Disorders Meets Psychiatry 15:30 – 17:30

Location: Chairs:	Convention Hall C Mark Edwards, <i>United Kingdom</i> Jon Stone, <i>United Kingdom</i>
15:30	Psychiatric Features in Movement Disorders
	Victor Fung, <i>Australia</i>
16:10	Functional Movement Disorders
	Mark Edwards, <i>United Kingdom</i>
16:50	Movement Disorders in
	Psychiatric Patients
	Peter Kempster, Australia

Recommended Audience: Clinical academicians, Non-physician Health Professionals, Practitioners, Students/Residents/Trainees

This course will be videotaped and developed into an online MDS education module that will be available in January free to members.

2310 Teaching Course TICKET, cont.

At the conclusion of this session, participants should be better able to:

- Recognize the main psychiatric disturbances in patients with different movement disorders
- 2. Discuss the clinical features and psychiatric background of functional movement disorders
- Describe movement disorders in psychiatric disorders including side effects of drugs

CSPC Liaison: Helio Teive, Brazil

2411 Skills Workshop 💮 TICKET

Traditional Methods vs. Novel Technologies for Assessing Tremor 18:00 – 19:30

Location: Convention Hall C

Dietrich Haubenberger, USA Fatta Nahab, USA

This interactive session will provide evidences about the useful, validity and reliability of new wearable assessment tools that could potentially be used in the home environment as an objective method to monitor essential tremor and PD tremor and facilitate optimizing therapeutic interventions. In this session the presenters will discuss the objective limitations and strengths of clinical assessment of tremor with respect the new remote and portable devices to measure tremor.

Recommended Audience: Basic scientists, Clinical academicians, Non-physician Health Professionals, Practitioners, Students/ Residents/Trainees

At the conclusion of this session, participants should be better able to:

- Identify new motion sensor systems for analysis, diagnosis, and assessment of tremor
- Describe the advantages and disadvantages of technology-based assessments, and estimate its accuracy and test-re-test reliability
- 3. Integrate the classical criteria and new instruments for tremor characterization and assessment

CSPC Liaison: Emilia Gatto, Argentina

2412 Skills Workshop TICKET

Practical Use of the MDS-UPDRS: A Global Effort 18:00 – 19:30

Location: Room S221

Vincent Mok, Hong Kong Glenn Stebbins, USA

This interactive session will allow registrants to understand the core construct elements of the MDS-UPDRS, practice application of the scale in a series of test cases with interactive discussion by the faculty, and appreciate the process of establishing official non-English versions of the scale with special emphasis on the numerous Asian languages completed and in process.

Recommended Audience: Basic scientists, Clinical academicians, Non-physician Health Professionals, Practitioners, Students/Residents/Trainees

At the conclusion of this session, participants should be better able to:

- Apply and interpret the scale in clinical and research settings including available technological advances including apps and on-line training program
- 2. Practice using the MDS-UPDRS through interactive exercises and test cases during the session
- Recognize the process utilized to develop non-English official versions of the MDS-UPDRS with special emphasis on available Asian language editions

CSPC Liaison: Christopher Goetz, USA

2413 Skills Workshop TICKET

Integrative Medicine and Multidisciplinary Care 18:00 – 19:30

Location: Room S421

Jennifer Goldman, USA Alice Nieuwboer, Belgium

This interactive session will demonstrate the unique and complementary role of each discipline in a multidisciplinary care team for patients with Movement disorders and identify strategies for building inter-professional networks and community partnerships.

Recommended Audience: Clinical academicians, Non-physician Health Professionals, Practitioners, Students/Residents/Trainees

At the conclusion of this session, participants should be better able to:

- Identify the value and efficacy of integrated care management for different stages of Parkinson's disease and other common movement disorders
- Appraise the scientific basis of non-pharmacological interventions of Parkinson's disease and other common movement disorders
- 3. Optimize strategies and logistics to implement patient-centered care in movement disorder clinics

CSPC Liaison: Maria Stamelou, Greece

2414 Skills Workshop Room TICKET

Novel Scientific Tools For Advancing the Understanding of **Movement Disorders** 18:00 - 19:30

Location: Convention Hall B

Tomas Bjorklund, Sweden Alexandra Nelson, USA

In this interactive session, the presenters will discuss novel emerging technologies that can be utilized for both basic and therapeutic research on movement disorders. Two types of technologies will be in focus, on one hand, circuit manipulation via optogenetics and chemogenetics and, on the other hand, editing of genomic DNA viaCRISPR/Cas9 methodology.

Recommended Audience: Basic scientists, Clinical academicians, Practitioners, Students/Residents/Trainees

At the conclusion of this session, participants should be better able to:

- 1. Describe possible applications of optogenetics and chemogenetics to study the pathophysiology of movement disorders
- 2. Define the basic principles of CRISPR/Cas9 methodology for editing genomic DNA
- 3. Describe the technical and biological requirements that need to be fulfilled for a fruitful application of the above technologies

CSPC Liaison: M. Angela Cenci Nilsson, Sweden

Video Session 🍧

Showcases From Asia 18:00 - 19:30

Location: Theatre 2

> Cid Czarina Diesta, Philippines Shen-Yang Lim, Malaysia

In this interactive session, the presenters will present and discuss movement disorders that are more common in the Asian population

Recommended Audience: Basic scientists, Clinical academicians, Non-physician Health Professionals, Practitioners, Students/ Residents/Trainees

At the conclusion of this session, participants should be better able to:

- 1. Recognize hereditary movement disorders which are more common in Asians
- 2. Recognize acquired movement disorders which are related with environment or culture in Asians
- 3. Discuss how geographical origin or ethnic background can influence differential diagnosis

CSPC Liaison: Beomseok Jeon, South Korea

2516 Video Session TICKET

> **Unusual Movement Disorders** 18:00 - 19:30

Location: Hall 5G

> Carlos Cosentino, Peru Francesca Morgante, Italy

In this interactive session, the faculty will present videos of less common inherited and acquired movement disorders and provide an approach of how to generate a reasonable differential diagnosis. Appropriate investigations and treatment will be discussed.

Recommended Audience: Clinical academicians, Non-physician Health Professionals, Practitioners, Students/Residents/Trainees

At the conclusion of this session, participants should be better able to:

- 1. Recognize less common inherited movement disorders
- 2. Recognize less common acquired or idiopathic movement disorders
- 3. Describe an approach to the differential diagnosis of unusual movement disorders

CSPC Liaison: Shen-Yang Lim, Malaysia

Video Session TICKET

How to Examine: A Clinician's Perspective of **Bedside Examination** 18:00 - 19:30

Location: Theatre 1

Niall Quinn, United Kingdom Stephen Reich, USA

This interactive session will demonstrate how to identify valuable clues during various portions of an examination, and how to prompt responses without preconception.

Recommended Audience: Basic scientists, Clinical academicians, Non-physician Health Professionals, Practitioners, Students/ Residents/Trainees

At the conclusion of this session, participants should be

- 1. Describe optimal techniques to elicit a comprehensive
- 2. Develop best techniques to elicit an informative
- 3. Develop appropriate reasoning to achieve accurate diagnoses

CSPC Liaison: Irene Litvan, USA

2518 Video Session TICKET

Ataxia 18:00 - 19:30

Location: Convention Hall A Orlando Barsottini, Brazil Kinya Ishikawa, Japan

In this interactive session using video and case examples, participants will gain knowledge of the clinical features and differential diagnoses of various ataxia syndromes along with ways to diagnosis and manage these ataxias.

Recommended Audience: Basic scientists, Clinical academicians, Non-physician Health Professionals, Practitioners, Students/ Residents/Trainees

At the conclusion of this session, participants should be better able to:

- 1. Identify clinical features in the differential diagnosis of acquired, sporadic, and hereditary ataxias
- 2. Review the systematic work up of the ataxias
- 3. Discuss examination strategies to elicit and facilitate the diagnosis of ataxia signs and symptoms

CSPC Liaison: Jennifer Goldman, USA



3101	Plenary Session
	Update on Recent Clinical
	Trials
	8:00 – 9:30
Location: Chairs:	Hall 5G Carolyn Sue. <i>Australia</i>

Louis Tan, Singapore

8:00 Update on Clinical Trials in Parkinson's Disease: Motor

Thomas Foltynie, *United Kingdom* Update on Clinical Trials in Parkinson's Disease: Non-Motor

Karen Marder, USA

8:30

9:00 Update on Clinical Trials in Atypical Parkinsonian Disorders

Wassilios Meissner, France

Recommended Audience: Basic scientists, Clinical academicians, Non-physician Health Professionals, Practitioners, Students/Residents/Trainees

At the conclusion of this session, participants should be better able to:

- 1. Discuss recent clinical trials in Parkinson's disease
- Review recent clinical trials for non-motor features of Parkinson's disease
- Discuss recent clinical trials for atypical parkinsonian disorders

CSPC Liaison: Jennifer Goldman, USA

MDS Business Meeting 9:30 – 10:30

Location: Theatre 2

All delegates are encouraged to attend.

3102 Plenary Session

Grand Rounds 10:30 - 12:30

Location: Hall 5G

Chairs: Mandy Au-Yeung, Hong Kong

Yuk-Fai Nelson Cheung, Hong Kong

Vincent Mok, Hong Kong

MDS Experts: Kailash Bhatia, United Kingdom

Susan Fox, *Canada* Yoshikuni Mizuno, *Japan* Mayela Rodriguez Violante, *Mexico*

Registrars Presenting Cases:

Lisa Au, Hong Kong Anne Chan, Hong Kong Karen Ma, Hong Kong Margaret Ma, Hong Kong

In this interactive session, MDS experts will examine interesting common and complex patients. The audience will learn how they formulate diagnoses and manage these interesting and challenging patients.

Recommended Audience: Basic scientists, Clinical academicians, Non-physician Health Professionals, Practitioners, Students/Residents/Trainees

3102 Plenary Session, cont.

At the conclusion of this session, participants should be better able to:

- Identify how experts use the clinical history and exam to formulate their diagnosis in movement disorders cases
- 2. Identify how experts use diagnostic testing in the differential diagnosis of movement disorders
- 3. Identify how experts plan therapies for movement disorder patients

CSPC Liaison: Hyder Jinnah, USA

Guided Poster Tours

13:45 - 15:15

Guided Poster Tour 4: Ataxia Guided Poster Tour 5: Dystonia Guided Poster Tour 6: Choreas (Non-Huntington's Disease) and Huntington's Disease Guided Poster Tour 7: Parkinsonism, MSA, PSP (Secondary and Parkinsonism-

Plus) Guided Poster Tour 8:

Technology

Guided Poster Tour 9: Tremor

Location: Hall 3FG

Poster Session

13:45 - 15:15

Abstract Numbers: 603-1216

Location: Hall 3FG

3203 Parallel Session

Advances in Stem Cells and Parkinson's Disease 15:30 – 17:30

TICKET

Location: Theatre 2
Chairs: Dimitri Krainc, USA
Ken Yung, Hong Kong

15:30 Human Stem Cells: Options Available

Jeffrey Kordower, USA

16:10 Modeling Pathogenesis of

Parkinson's Disease Dimitri Krainc, USA

16:50 Stem Cells for Therapeutics:

Fantasy or Reality?
Anne Rosser, *United Kingdom*

Recommended Audience: Basic scientists, Clinical academicians, Non-physician Health Professionals, Practitioners, Students/

Residents/Trainees

3203 Parallel Session 🙀 🔟 , cont.

At the conclusion of this session, participants should be better able to:

- Describe the history and technological advances in stem cell biology
- Explain how stem cells can be used to study the pathogenesis of Parkinson's disease
- 3. Discuss the current status of stem cell therapy including challenges and pitfalls

CSPC Liaison: Karen Marder, USA

3204 Parallel Session (TICKET)

Technologies to Advance Neuromodulation Therapy for Movement Disorders 15:30 – 17:30

Location: Theatre 1
Chairs: Volker Coenen, Germany
Takaomi Taira, Japan
15:30 New Engineering Technologies
Alberto Priori, Italy
16:10 New Surgical Strategies
Volker Coenen, Germany
16:50 New Technologies for Patient
Selection
Maria Contarino, Netherlands

Recommended Audience: Basic scientists, Clinical academicians, Non-physician Health Professionals, Practitioners, Students/ Residents/Trainees

At the conclusion of this session, participants should be better able to:

- Describe the most recent advances in neuromodulation technologies including closed loop and adaptive stimulation and steerable electrodes
- Compare emerging trends in surgical strategies including intraoperative imaging, local field potentials, or networks
- Define the new developments to improve patient selection for neuromodulation therapies including imaging, biomarkers and genetics

CSPC Liaison: Elena Moro, France

3205	Parallel Session (TICKET)
	Visual Hallucinations in Parkinson's Disease and Lewy Body Dementias: From Mechanism to Management 15:30 – 17:30
Location: Chairs:	Room S421 Jennifer Goldman, <i>USA</i> Daniel Weintraub, <i>USA</i>
15:30	Current Theories on Visual Hallucinations
16:10	John-Paul Taylor, United Kingdom Neuroimaging and Visual Hallucinations: A Window Into Their Mechanism
	Javier Pagonabarraga, <i>Spain</i>
16:50	Management Strategies for Visual Hallucinations Daniel Weintraub, USA
	, , , , , , , , , , , , , , , , , , ,

Recommended Audience: Basic scientists, Clinical academicians, Non-physician Health Professionals, Practitioners, Students/ Residents/Trainees

At the conclusion of this session, participants should be hetter able to:

- Discuss current theories of visual hallucinations in Parkinson's disease and Lewy body dementias
- Describe neuroimaging findings associated with visual hallucinations in Parkinson's disease and Lewy body dementias
- Review management strategies for visual hallucinations in Parkinson's disease and Lewy body dementias

CSPC Liaison: Jennifer Goldman, USA

3206	Parallel Session TICKET
	Prodromal Parkinson's Disease 15:30 – 17:30
Location: Chairs:	Convention Hall B Daniela Berg, <i>Germany</i> Etienne Hirsch, <i>France</i>
15:30	Clinical, Genetic, and Imaging Features Daniela Berg, <i>Germany</i>
16:10	Understanding the Biological Basis of Prodromal Parkinson's Disease
	Etienne Hirsch, France
16:50	The Future: How to Modify the Course of Parkinson's Disease

Recommended Audience: Basic scientists, Clinical academicians, Non-physician Health Professionals, Practitioners, Students/ Residents/Trainees

Jean-Christophe Corvol, France

3206 Parallel Session (TICKET), cont. At the conclusion of this session, participants should be

- better able to:

 1. Identify clinical genetic and imaging features for prodromal Parkinson's disease
- 2. Explain the pathophysiological basis for prodromal Parkinson's disease
- 3. Discuss future clinical trial design and strategies for disease modification

CSPC Liaison: Jennifer Goldman, USA

3207 Parallel Session TICKET

Challenges in Clinicogenetic Correlations: One Gene – Many Phenotypes; One Phenotype – Many Genes 15:30 – 17:30

	15:30 - 17:30
Location: Chairs:	Room S221 Vincenzo Bonifati, <i>Netherlands</i> Hyder Jinnah, <i>USA</i>
15:30	One Gene – Many Phenotypes
	Roberto Erro, <i>Italy</i>
16:10	One Phenotype – Many Genes
	Marialuisa Quadri, Netherlands
16:50	Clinical Implications – Diagnosis and Management Strategies Eng King Tan, <i>Singapore</i>
	3 3 . 3 .

Recommended Audience: Basic scientists, Clinical academicians, Non-physician Health Professionals, Practitioners, Students/Residents/Trainees

At the conclusion of this session, participants should be better able to:

- 1. Recognize the sometimes different and complex phenotypes of monogenic mutations
- 2. Recognize similar clinical phenotypes resulting from different genetic mutations
- Discuss the evolving role of genetics in the diagnosis and management of movement disorders

CSPC Liaison: Vincenzo Bonifati, Netherlands

3208 Parallel Session TICKET

Understanding and Managing Complex Gait Disorders in Parkinson's Disease

15:30 - 17:30

Location: Chairs:	Hall 5G Nir Giladi, <i>Israel</i> Alice Nieuwboer, <i>Belgium</i>
15:30	The Interplay Between Walking Ability and Cognitive Function Lynn Rochester, <i>United Kingdom</i>

3208	Parallel Session TICKET), cont.
16:10	Complex Gait and Postural Instability: A Balancing Act?
	Colum MacKinnon, USA
16:50	Assessment and Therapeutic Options for Complex Gait Disorders: A Contemporary View
	Rastiaan Rloem Netherlands

Recommended Audience: Clinical academicians, Non-physician Health Professionals, Practitioners, Students/Residents/Trainees

At the conclusion of this session, participants should be better able to:

- Recognize how prefrontal dysfunction impacts on complex walking ability
- Identify the locomotor-brainstem network abnormalities underlying gait disorders
- 3. Discuss management strategies which target the complexity of gait deficits

CSPC Liaison: Alice Nieuwboer, Belgium

Location:

3309 Teaching Course (TICKET)

Convention Hall A

Wearable Technology and Machine Learning for Quantitative Evaluation of Parkinson's Disease 15:30 – 17:30

Chairs:	Roongroj Bhidayasiri <i>, Thailand</i> Alberto Espay <i>, USA</i>
15:30	Wearable Sensors and Smart Phones: Can They Be Diagnostic Tools?
	Alberto Espay, USA
16:10	Machine Learning and Large- Scale Sensor-Based Analysis for

Bjoern Eskofier, *Germany*16:50 Wearable Technology for
Monitoring Patients at Home
Roongroj Bhidayasiri, *Thailand*

Parkinson's Disease

Recommended Audience: Basic scientists, Clinical academicians, Non-physician Health Professionals, Students/Residents/Trainees

At the conclusion of this session, participants should be better able to:

- Describe novel technologies that may be applied to diagnosis of movement disorders
- 2. Discuss the future use of wearable technology and web-based applications
- 3. Explain machine learning approaches for large data analyses

CSPC Liaison: Antonio Strafella, Canada



3310 Teaching Course TICKET

Update on Huntington's

Disease and Other Choreas

Location: Convention Hall C
Chairs: Emilia Gatto, Argentina
Hui Fang Shang, People's Republic of China

15:30 - 17:30

Huntington's Disease Clinical Recognition and Differential Diagnosis of Choreas

Hui Fang Shang, People's Republic of China

16:10 Current Concepts of Huntington's Disease Pathogenesis

15:30

16:50

Pathogenesis
Alexandra Durr, France

Symptomatic and Disease Modifying Treatments for Chorea and Huntington's Disease Hitoshi Okazawa, *Japan*

Recommended Audience: Clinical academicians, Non-physician Health Professionals, Practitioners, Students/Residents/Trainees

At the conclusion of this session, participants should be better able to:

- Recognize the clinical features of Huntington's disease subtypes and generate a classification-oriented differential diagnosis
- 2. Discuss disease mechanisms and genetic modifiers for Huntington's disease
- Describe symptomatic therapies for chorea and emerging strategies to address Huntington's disease progression

CSPC Liaison: Jean-Christophe Corvol, France

3411 Skills Workshop TICKET

Urogenital Dysfunction in Parkinson's Disease 18:00 – 19:30

Location: Theatre 2

Onanong Jitkritsadakul, *Thailand* Jalesh Panicker, *United Kingdom*

In this interactive session, participants will learn how to investigate and treat bladder and sexual dysfunction in patients with Parkinson's disease.

Recommended Audience: Basic scientists, Clinical academicians, Non-physician Health Professionals, Practitioners, Students/Residents/Trainees

3411 Skills Workshop TICKET, cont.

At the conclusion of this session, participants should be better able to:

- 1. Identify the basis of bladder and sexual dysfunction in Parkinson's disease
- 2. Recognize the impact of bladder and sexual dysfunction on quality of life for patient and partner
- Determine evidence-based and state-of-the-art management strategies for bladder and sexual dysfunction in Parkinson's disease

CSPC Liaison: Shen-Yang Lim, Malaysia

3412 Skills Workshop TICKET

Atypical Parkinson Disorders: Multiple System Atrophy and Corticobasal Degeneration / Progressive Supranuclear Palsy 18:00 – 19:30

Location: Hall 50

Han-Joon Kim, South Korea Maria Stamelou, Greece

In this interactive session, attendees will learn how to diagnose and treat the different atypical parkinsonian disorders

Recommended Audience: Clinical academicians, Non-physician Health Professionals, Practitioners, Students/Residents/Trainees

At the conclusion of this session, participants should be better able to:

- Distinguish atypical Parkinsonian disorders based on clinical features
- Discuss ancillary investigations for the diagnosis of atypical Parkinsonian disorders
- 3. Describe therapeutic options for atypical Parkinsonian disorders

CSPC Liaison: Wassilios Meissner, France

3413 Skills Workshop TICKET

Botulinum Toxins 18:00 – 19:30

Location: Convention Hall A Ryuji Kaji, *Japan*

Erle Chuen-Hian Lim, Singapore

In this interactive session participants will discuss strategies for the use of Botulinum toxins in various movement disorders

Recommended Audience: Clinical academicians, Non-physician Health Professionals, Practitioners, Students/Residents/Trainees

At the conclusion of this session, participants should be better able to:

- Summarize the importance of accurate diagnosis and clinical examination of muscle patterns involved for optimal BoNT treatment of movement disorders
- 2. Apply state-of-the-art BoNT procedures for focal dystonias, spasticity and other disorders
- 3. Recognize more challenging cases and how to deal with them

CSPC Liaison: Hyder Jinnah, USA

3414 Skills Workshop TICKET

Lessons from My Patients 18:00 – 19:30

Location: Convention Hall C

Cynthia Comella, USA

Oscar Gershanik, Argentina

In this interactive session, the presenters will analyze important clinical history and exam management approaches, recognize key features to determine appropriate strategies, and explore common pitfalls of the evaluation process that they have learned from experience. Recommended Audience: Basic scientists, Clinical academicians, Non-physician Health Professionals, Practitioners, Students/Residents/Trainees

At the conclusion of this session, participants should be better able to:

- 1. Critique pertinent clinical history and examinations when diagnosis and management are in doubt
- 2. Interpret key features and construct appropriate diagnostic and management strategies
- Identify common pitfalls in the evaluation of movement disorders

CSPC Liaison: Roongroj Bhidayasiri, Thailand

3415 Skills Workshop TICKET

Rare Autoimmune and Infectious Movement Disorders Not to Miss 18:00 – 19:30

Location: Convention Hall B

Bettina Balint, United Kingdom

Mohit Bhatt, India

In this interactive session, the presenters will discuss the diagnosis of movement disorder presentations of antibody-related disease providing red flags and syndromic approaches to facilitate a rapid recognition and diagnosis of an autoimmune disorder taking into account that early therapeutic intervention improves long-term prognosis and may be life-saving. On the other hand, presenters will be provide the clinical tips to recognize movement disorders associated with infections, a very debilitating disorder in several areas around the world.

Recommended Audience: Basic scientists, Clinical academicians, Non-physician Health Professionals, Practitioners, Students/Residents/Trainees

At the conclusion of this session, participants should be better able to:

- Recognize autoimmune and infectious rare movement disorders
- 2. Discuss diagnostic tests for autoimmune and infectious rare movement disorders
- 3. Describe therapeutic options for autoimmune and infectious rare movement disorders

CSPC Liaison: Emilia Gatto, Argentina

3416 Skills Workshop TICKET

Tremor Update 18:00 – 19:30

Location: Room S221

Günther Deuschl, *Germany* Rodger Elble, *USA*

In this interactive session, participants will learn the history and evolution, as well as a more updated view of the definition and classification of all types of tremors.

Recommended Audience: Basic scientists, Clinical academicians, Non-physician Health Professionals, Practitioners, Students/Residents/Trainees

At the conclusion of this session, participants should be better able to:

- 1. Summarize the history and evolution of the term "essential tremor"
- 2. Describe the recently proposed changes in the definitions and classifications of all tremors
- 3. Outline areas of ongoing uncertainty in the differential diagnosis of various tremors

CSPC Liaison: Steven Frucht, USA

3417 Skills Workshop TICKET

Challenges in Movement Disorders Education: A Comparison of Africa and Asia

18:00 - 19:30

Location: Room S421

Njideka Okubadejo*, Nigeria* Louis Tan, *Singapore*

A core mission of the International Parkinson and Movement Disorder Society is to educate its members and the community throughout the world. In this interactive session, the participants will learn approaches to movement disorder education and training in Asia and Sub-Saharan Africa. The Asian and Oceanic section of MDS has grown and evolved considerably in recent years serving as a foundation for education and training, while new initiatives in Sub-Saharan Africa are evolving.

Recommended Audience: Clinical academicians, Non-physician Health Professionals, Practitioners, Students/Residents/Trainees

At the conclusion of this session, participants should be better able to:

- Describe the current and past movement disorder educational activities taking place in Sub-Saharan Africa
- 2. Describe the current and past movement disorder educational activities taking place in Asia
- Identify the potential strategies for enhancing movement disorder training in different parts of the world

CSPC Liaison: Matthew Stern, USA

3518 Video Session TICKET

Eye Movements 18:00 – 19:30

Location: Theatre 1

Ji-Soo Kim, South Korea Aasef Shaikh, USA

In this interactive session, attendees will learn how to examine eye movements, to recognize characteristic eye movement abnormalities and to interpret these findings in relation to clinical phenotype.

Recommended Audience: Clinical academicians, Non-physician Health Professionals, Practitioners, Students/Residents/Trainees

At the conclusion of this session, participants should be better able to:

- Apply bedside examination of eye movements for the differential diagnosis of movement disorders
- Identify typical eye movement abnormalities of fixation, saccades, pursuit, vergence and vestibular function
- Recognize characteristic eye movement abnormalities in movement disorders

CSPC Liaison: Wassilios Meissner, France



4101	Plenary Session
	Advances in Huntington's Disease 8:00 – 9:30
Location: Chairs:	Hall SG Karen Marder <i>, USA</i> Hitoshi Okazawa, <i>Japan</i>
8:00	Novel Diagnostic Criteria for Huntington's Disease
0.20	Christopher Ross, USA
8:30	Clinical, Brain Imaging, and Wet Biomarkers for Monitoring of Huntington's Disease Progression
	Emilia Gatto, Argentina
9:00	From Bench to Bedside: New Therapeutic Approaches for Huntington's Disease
	Beverly Davidson, USA
D	Andrea - Destruction tax Chaireless destruction

Recommended Audience: Basic scientists, Clinical academicians, Non-physician Health Professionals, Practitioners, Students/ Residents/Trainees

At the conclusion of this session, participants should be better able to:

- 1. Describe novel diagnostic criteria for Huntington's
- 2. Identify clinical, brain imaging, and biomarkers for the diagnosis of Huntington's disease and to monitor disease progression
- 3. Discuss new therapeutic approaches in Huntington's disease

CSPC Liaison: Jean-Christophe Corvol, France

4102 Plenary Session

Technology Based Assessments in Movement Disorders: Assessing Health and Treatment Response 10:00 - 12:00

Location: Hall 5G Chairs: Rodger Elble, USA Alberto Espay, USA

Biometric Monitoring Devices: 10:00 Assessing Health, Disease **Progression and Treatment**

Response

Walter Maetzler, Germany

Technology Based Assessment 10:40 of Disability and Treatment Response in Premanifest and

Manifest Huntington's Disease

Ralf Reilmann, Germany

Plenary Session, cont.

11:20 **Technology Based Assessments** to Enhance Remote Monitoring in Parkinson's Disease Anat Mirelman, Israel

Recommended Audience: Basic scientists, Clinical academicians, Non-physician Health Professionals, Practitioners, Students/ Residents/Trainees

At the conclusion of this session, participants should be better able to:

- 1. Evaluate the rationale and context for use of biometric monitoring devices in clinical research
- 2. Describe the opportunities, challenges, and limitations of implementation of novel objective technology based measures in observational studies and clinical trials in Huntington's disease
- 3. Evaluate the potential for technology based assessments to facilitate remote monitoring in Parkinson's disease

CSPC Liaison: Karen Marder, USA

Healthcare Professionals Networking Opportunity (Open to all attendees)

12:30-13:30

Location: Room S421

Join the Health Professionals (Non-Physician) Special Interest Group (SIG) as they discuss exciting updates going on around the world, meet the SIGs Leadership, and discuss current trends in the field.

Guided Poster Tours

13:15 - 14:45

Guided Poster Tour 10: Parkinson's Disease: Genetics Guided Poster Tour 11: Parkinson's Disease: Neuroimaging and Neurophysiology Guided Poster Tour 12: Parkinson's Disease: Non-Motor Symptoms Guided Poster Tour 13:

Parkinson's Disease: Pathophysiology

Location: Hall 3FG

Poster Session

13:15-14:45

Abstract Numbers: 1217-1818

Hall 3FG Location:

> Late-Breaking and Study Group **Abstract Poster Sessions**

Location: Hall 3FG

4203 Parallel Session



TICKET

New Imaging Frontiers in Movement Disorders 15:00 - 17:00

Location: Stephane Lehericy, France Chairs: Antonio Strafella, Canada 15:00 MRI, Ultra-High Field and Iron **Imaging** Stephane Lehericy, France 15:40 **Imaging Neurotransmitter** Receptors Maria Cecilia Peralta, Argentina 16:20 New Frontiers in Molecular **Imaging** Makoto Higuchi, Japan

Recommended Audience: Basic scientists, Clinical academicians, Non-physician Health Professionals, Practitioners, Students/ Residents/Trainees

At the conclusion of this session, participants should be better able to:

- 1. Explain existing and emerging MRI-based methods in the diagnosis or monitoring of patients with movement disorders
- 2. Describe the role of neurotransmitter-based imaging methods in the diagnosis or monitoring of movement disorders
- 3. Summarize novel imaging-based methods in the diagnosis or monitoring of movement disorders

CSPC Liaison: Antonio Strafella, Canada

Parallel Session (TICKET)



Special Topics in Movement Disorders 15:00 - 17:00

Convention Hall A Location: Steven Frucht, USA Chairs: Rachel Saunders-Pullman, USA 15:00 Gender Differences Rachel Saunders-Pullman, USA 15:40 Regional, Racial and Ethnic Differences Roland Dominic Jamora, Philippines 16:20 In-Hospital Consultations Tim Anderson, New Zealand

Recommended Audience: Basic scientists, Clinical academicians, Non-physician Health Professionals, Practitioners, Students/ Residents/Trainees

	(D) -
4204	Parallel Session (TICKET), cont.
At the con	clusion of this session, participants should be

- 1. Describe the epidemiology and risk factors for movement disorders in men and women
- 2. Relate genetic and environmental risk factors to differences in prevalence and incidence of movement
- 3. Define the diagnosis and treatment of emergency room and intensive care movement disorder consultations

CSPC Liaison: Karen Marder, USA

better able to:

Parallel Session TICKET

Complementary and Alternative Medicine in Parkinson's Disease 15:00 - 17:00

Location: Chairs:	Theatre 2 Benzi Kluger, USA Vincent Mok, Hong Kong
15:00	Eastern Perspective
	Sujith Ovallath, <i>India</i>
15:40	Western Perspective
	Benzi Kluger <i>, USA</i>
16:20	Why Are Patients with Parkinson's Disease Attracted to CAM?
	Sun Ju Chung, South Korea

Recommended Audience: Basic scientists, Clinical academicians, Non-physician Health Professionals, Practitioners, Students/ Residents/Trainees

At the conclusion of this session, participants should be better able to:

- 1. Summarize the epidemiology and scientific evidence of CAM in Parkinson's disease including acupuncture, Chinese Herbs, Ayurvedic Medicine
- 2. Describe evidence both for and against Western CAM in Parkinson's disease including marijuana and mucuna supplements
- 3. Summarize the human factors, mass media effects, and our recommendation for complementary alternative medicine to patients with Parkinson's

CSPC Liaison: Beomseok Jeon, South Korea

4206	Parallel Session TICKET
	Tardive Syndromes: A Re- Emerging Crisis? 15:00 – 17:00
Location: Chairs:	Convention Hall C Vladimir Kostic, <i>Serbia</i> Louis Tan, <i>Singapore</i>
15:00	Tardive Syndromes: Causes, Incidence and Prevalence of a Re-emerging Crisis
	Caroline Tanner, USA
15:40	The Broad Phenotype of Tardive Syndromes: Challenges for Recognition
	Vladimir Kostic, <i>Serbia</i>
16:20	Management Challenges in Tardive Syndromes: New Opportunities?
	Pierre Blanchet, Canada
	ed Audience: Basic scientists, Clinical academicians,

Non-physician Health Professionals, Practitioners, Students/ Residents/Trainees

At the conclusion of this session, participants should be better able to:

- 1. Recognize the causes, incidence and prevalence of tardive syndromes
- 2. Recognize usual and unusual tardive syndromes, and differentiate them from their mimics
- 3. Formulate a treatment paradigm for patients with tardive syndromes

CSPC Liaison: Steven Frucht, USA

Location:

Parallel Session TICKET

Convention Hall B

The Microbiome-Gut-Brain Axis and Parkinson's Disease 15:00 - 17:00

Chairs:	Yuk Fai Cheung, <i>Hong Kong</i> Shen-Yang Lim <i>, Malaysia</i>
15:00	Basic Concepts of the Microbiome and Its Impact on Human Health and Disease
	Filip Scheperjans, Finland
15:40	The Microbiome in Parkinson's Disease and Multiple System Atrophy: Clinical Studies
	Ai Huey Tan, <i>Malaysia</i>
16:20	The Microbiome and Parkinson's Disease: Basic Studies
	Ali Keshavarzian, USA
Recommend	ed Audience: Basic scientists, Clinical academicians
Man physici	on Hoolth Drofossionals Drastitionars Students/

Non-physician Health Professionals, Practitioners, Students, Residents/Trainees

Parallel Session TICKET, cont.

At the conclusion of this session, participants should be better able to:

- 1. Explain the basic concepts of microbiome research and appreciate the role of the microbiome in human health and disease
- 2. Appraise the potential role of the microbiome in Parkinson's disease and related disorders, based on clinical studies
- 3. Discuss the gut-brain axis in Parkinson's disease pathogenesis, based on studies from animals CSPC Liaison: Shen-Yang Lim, Malaysia

Parallel Session TICKET

Fatal Attraction Between Tau and Alpha Synuclein in Parkinson's Disease **Pathology** 15:00 - 17:00

	Location:	Room 5421
Chairs:		Glenda Halliday, Australia
		Günter Höglinger, Germany
	15:00	Neuropathological Findings
		Glenda Halliday, Australia
	15:40	What Can We Learn from Animal
		Models?
		Günter Höglinger, Germany
	16:20	Biochemical and Molecular
		Mechanisms
		Ronald Melki, <i>France</i>

Recommended Audience: Basic scientists, Clinical academicians, Students/Residents/Trainees Description

At the conclusion of this session, participants should be

- 1. Describe non-dopaminergic lesions in Parkinson disease and their related symptoms
- 2. Summarize what has been learned from animal models of Lewy and tau pathology
- 3. Describe the role of a-synuclein and tau in pathology spreading

CSPC Liaison: Etienne Hirsch, France

Hall 5G

Location:

Teaching Course TICKET **Treatable Movement Disorders Not to Miss** 15:00 - 17:00

Chairs: Emilia Gatto, Araentina Yih-Ru Wu, Taiwan 15:00 Treatable Early-Onset Disorders with Chorea and Dystonia Ruth Walker, USA



4309	Teaching Course TICKET, cont.
15:40	Treatable Early-Onset Disorders with Ataxia and Spasticity
	Helio Teive, <i>Brazil</i>
16:20	Treatable Early-Onset Disorders with Parkinsonism Yih-Ru Wu, <i>Taiwan</i>

Recommended Audience: Basic scientists, Non-physician Health Professionals, Practitioners, Students/Residents/Trainees Description

At the conclusion of this session, participants should be better able to:

- Recognize, diagnose and treat juvenile chorea and dystonia
- 2. Describe and differentiate juvenile ataxia and spasticity, including management options
- 3. Discuss the diagnosis and management of Parkinsonism in young patients

CSPC Liaison: Emilia Gatto, Argentina

This course will be videotaped and developed into an online MDS education module that will be available in January free to members

4310 Teaching Course TICKET

Management of Parkinson's Disease: Advanced and Invasive Therapies 15:00 – 17:00

Location: Chairs:	Room S221 Stephen Reich, <i>USA</i>
	Lars Timmermann, Germany
15:00	Advanced Medical Therapies When to Consider Patients fo Invasive Therapies
	Maria Rodriguez-Oroz, Spain
15:40	Deep Brain Stimulation and Other Surgical Interventions
	Lars Timmermann, Germany
16:20	Infusion Therapies
	Regina Katzenschlager, Austria

Recommended Audience: Clinical academicians, Non-physician Health Professionals, Practitioners, Students/Residents/Trainees

At the conclusion of this session, participants should be better able to:

- Recognize when more invasive therapies for the management of advanced Parkinson's disease should be considered
- 2. Explain the risks and benefits of Deep Brain Stimulation and other surgical interventions
- Describe the risks and benefits of continuous subcutaneous apomorphine and levodopa intestinal gel CSPC Liaison: Maria Stamelou, *Greece*

4411 Skills Workshop TICKET

Atypical Presentations of Common Movement Disorders 17:30 – 19:00

Location: Convention Hall B

Barry Snow, *New Zealand* Pille Taba, *Estonia*

In this interactive session, the presenters will discuss the various clinical presentations of Parkinson's disease and other parkinsonian syndromes, identify unusual features of ataxic disorders including well-known genetic ataxias, and discuss atypical presentations of well-known genetic disorders.

Recommended Audience: Clinical academicians, Non-physician Health Professionals, Practitioners, Students/Residents/Trainees

At the conclusion of this session, participants should be better able to:

- Describe the various clinical presentations of Parkinson's disease and other parkinsonian syndromes
- 2. Describe the sometimes unusual presentations of other movement disorders
- Describe atypical presentations of well-known genetic disorders

CSPC Liaison: Han-Joon Kim, South Korea

4412 Skills Workshop

How to Become a Successful Movement Disorder Specialist 17:30 – 19:00

Location: Room S421

and

Shengdi Chen, *People's Republic of China* Esther Cubo, *Spain*

Stanley Fahn, USA

This workshop will provide the participant the opportunity to meet and discuss how to successfully approach becoming a movement disorder specialist. The goals will include an interactive review of steps to take to pursue a career in movement disorders as well as how to become an effective leader

Recommended Audience: Clinical academicians, Non-physician Health Professionals, Practitioners, Students/Residents/Trainees

At the conclusion of this session, participants should be better able to:

- Recognize the best approaches to become an excellent movement disorder specialist
- 2. Describe the best approaches to succeed in academia and practice
- 3. Identify essential aspects of becoming an effective leader

CSPC Liaison: Irene Litvan, USA

4413 Skills Workshop IICKET Speech Analysis and

Therapy 17:30 – 19:00

Location: Convention Hall A
Hanneke Kalf, Netherlands
Serge Pinto, France

In this interactive session, the presenters will examine speech and voice related symptoms, identify and test forms of dysarthria, and describe new forms of technology for speech/swallowing evaluation.

Recommended Audience: Clinical academicians, Non-physician Health Professionals, Practitioners, Students/Residents/Trainees

At the conclusion of this session, participants should be better able to:

- Examine speech and voice related symptoms of movement disorders
- Describe current and emerging technologies for speech/swallowing evaluation
- Summarize treatment strategies that may be applied for different speech disorders

CSPC Liaison: Antonio Strafella, Canada

4414 Skills Workshop Room TICKET

Spasticity Update 17:30 – 19:00

Location: Theatre 2

David Simpson, USA Giovanni Stevanin, France

In this interactive session, participants will discuss new developments in the diagnosis and treatment of different types of spasticity.

Recommended Audience: Basic scientists, Clinical academicians, Non-physician Health Professionals, Practitioners, Students/Residents/Trainees

At the conclusion of this session, participants should be better able to:

- Recognize the varied clinical manifestations of different spasticity disorders, hereditary and acquired
- 2. Describe the biological mechanisms that may cause spasticity
- Summarize current and emerging treatments for different types of spasticity

CSPC Liaison: Hyder Jinnah, USA

4515 Video Session TICKET

Practical Strategies for Tai Chi and Other Exercise Therapies for Parkinson's Disease

17:30 - 19:00

Location: Convention Hall C

Madeleine Hackney, USA Margaret Mak, Hong Kong

In this interactive session, the presenters will discuss the exercise and Tai Chi options in managing people with Parkinson's disease, and appraise the evidence on efficacy and dosing of exercise and Tai Chi. Participants will also be shown video cases of various forms of exercise and Tai Chi for people with Parkinson's disease.

Recommended Audience: Basic scientists, Clinical academicians, Non-physician Health Professionals, Practitioners, Students/Residents/Trainees

At the conclusion of this session, participants should be better able to:

- Recognize the breadth of exercise and Tai Chi options in managing Parkinson's disease
- 2. Appraise the evidence on the efficacy and dosing of exercise and Tai Chi for Parkinson's disease
- Formulate strategies for integrating exercise and Tai
 Chi into the comprehensive management of people
 with Parkinson's disease

CSPC Liaison: Vincent Mok, Hong Kong

4516 Video Session TICKET

Movement Disorder Emergencies 17:30 – 19:00

Location: Room S221

Mandy Au-Yeung, Hong Kong

Steven Frucht, USA

In this interactive session, the presenters will discuss common occurrences and signs in movement disorder emergency conditions, and demonstrate management strategies for Parkinsonian as and non-Parkinsonian emergencies.

Recommended Audience: Clinical academicians, Non-physician Health Professionals, Practitioners, Students/Residents/Trainees

At the conclusion of this session, participants should be better able to:

- Recognize clinical settings and signs in movement disorder emergencies
- 2. Outline management strategies of Parkinson-related emergencies
- 3. Outline management strategies of common non-Parkinsonian emergencies

CSPC Liaison: Roongroj Bhidayasiri, Thailand

4517 Video Session TICKET

Psychogenic Movement Disorders 17:30 – 19:00

Location: Hall 5G

Kathrin LaFaver, USA Jon Stone, United Kingdom

In this interactive session, participants will review clinical information and video demonstrations in an interactive format to aid in the recognition of psychogenic movement disorders of all types.

Recommended Audience: Clinical academicians, Non-physician Health Professionals, Practitioners, Students/Residents/Trainees

At the conclusion of this session, participants should be better able to:

- 1. Recognize in a patterned approach the clinical profiles of hyperkinetic psychogenic movement disorders
- Describe the clinical characteristics of psychogenic Parkinsonism and other hypokinetic psychogenic movement disorders
- Identify the common social, psychological, medical, and legal circumstances associated with psychogenic movement disorders

CSPC Liaison: Vladimir Kostic, Serbia

4518 Video Session TICKET

Challenging Cases in DBS 17:30 – 19:00

Location: Theatre 1

Anna Castrioto, France Riaan Van Coller, South Africa

In this interactive session, the presenters will discuss how to recognize and manage issues in movement disorders patients with DBS. These challenging cases will span from the indication for DBS to dealing with post-operative problems directly or indirectly related to DBS. Parkinson, dystonia and tremor DBS patients will be presented and discussed between faculty and audience.

Recommended Audience: Clinical academicians, Non-physician Health Professionals, Practitioners, Students/Residents/Trainees

At the conclusion of this session, participants should be better able to:

- 1. Recognize common and uncommon challenges in managing DBS patients with movement disorders
- 2. Identify diagnostic clues and treatment options in difficult DBS cases
- 3. Apply available strategies in managing challenging DBS cases

CSPC Liaison: Elena Moro, France

MDS Video Challenge Pre-Event Gathering

19:00 - 20:00

Location: Hall 5F

MDS Video Challenge 20:00 – 22:00

Location: Hall 5G

See International Congress Mobile App for more information.



Tuesday, October 9, 2018

5101	Plenary Session 💮	5102	Plenary Session	5103	Plenary Session	
	Biomarkers for Parkinson's Disease		Controversies in Movement Disorders		Blue Ribbon Highlights 11:00 – 12:00	
	8:00 - 9:30		10:00 – 11:00	Location:	Hall 5G	
Location: Chairs:	Hall 5G Oscar Gershanik, <i>Argentina</i>	Location: Chairs:	Hall 5G Anthony Lang, <i>Canada</i>		M. Angela Cenci Nilsson <i>, Sweden</i> Un Kang, <i>USA</i>	
Chairs.	Shu-Leong Ho, Hong Kong	Ciluits.	Victor Fung, <i>Australia</i>	Recommend	ded Audience: Basic scientists, Clinical academicians,	
8:00			is DDS Superior to Lesioning in	. ,	cian Health Professionals, Practitioners, Students/	
	Brit Mollenhauer, Germany		Movement Disorders Therapy?	Residents/Trainees		
8:30	Body Fluid and Tissue Biomarkers: Current and Future		(YES) Elena Moro, <i>France</i>		n will provide a critical review of the best poster ons by a panel of experts, highlighting the	
	Douglas Galasko, <i>USA</i>	10:15	Is DBS Superior to Lesioning in	•	novelty, and quality of both clinical and basic	
9:00	Imaging Biomarkers: Current and		Movement Disorders Therapy?		esented by delegates.	
	Future		(NO) Takaomi Taira, <i>Japan</i>	At the cond better able	clusion of this session, participants should be	
_	Antonio Strafella, <i>Canada</i>	10:30	Does Parkinson's Disease Start in		. Review recent developments in the basic sciences of	
Recommended Audience: Basic scientists, Clinical academicians, Non-physician Health Professionals, Practitioners, Students/ Residents/Trainees		10.50	the Gut? (YES)		Movement Disorders	
		Kathleen Shannon, USA		2. Review recent developments in clinical diagnosis or		
At the conclusion of this session, participants should be better able to: 1. Define the characteristics of a good biomarker for Parkinson's disease		10:45	Does Parkinson's Disease Start in the Gut? (NO)	monitoring of Movement Disorders 3. Explain how recent developments may impact our treatment of Movement Disorders		
			Roberto Cilia, <i>Italy</i>			
		Recommended Audience: Basic scientists, Clinical academicians,		CSPC Liaison: Hyder Jinnah, <i>USA</i>		
2. Describ	e proposed body fluid and tissue biomarkers	Non-physici Residents/Tr	an Health Professionals, Practitioners, Students/			
for predicting or monitoring clinical features of						
	on's disease arize the role of neuroimaging for predicting or	At the conclusion of this session, participants should be better able to:				
	ring clinical features of Parkinson's disease		e the advantages and disadvantages of			
	on: Émilia Gatto, <i>Argentina</i>		nt surgical therapies for movement disorders			
		•	"gut-brain axis" proposed by Braak and the			
		evidence supporting or refuting CSPC Liaison: Ryosuke Takahashi, <i>Thailand</i>				

See International Congress mobile app for full faculty listing.

Corporate Therapeutic Symposia

These company-based informational sessions will provide attendees with non-CME educational opportunities to learn the latest in therapeutics.

FRIDAY, OCTOBER 5, 2018

Sunovion

Pathophysiology of OFF: Implications for Increasing Recognition of Motor Fluctuations 13:15-14:15

Location: Convention Hall C

SATURDAY, OCTOBER 6, 2018

Bial

Targeting COMT as the Levodopa Add-On Treatment for Parkinson's Disease 12:45-13:45

Location: Convention Hall C

Britannia Pharmaceuticals, LTD

Right Patient, Right Therapy, Right Time? Does the Treatment Paradigm for Parkinson's Patients Reflect the Evidence?

19:30 - 21:00 • Oasis+Concord III Room

12:45-13:45

Location: Convention Hall A

SUNDAY, OCTOBER 7, 2018

AbbVie

When Oral Parkinsonian Medications Aren't Enough: Early Identification of Advanced PD and Selection of Advanced Treatment Options 12:45-13:45

Location: Convention Hall B

Biogen

PSP | Disease and Diagnosis 12:45-13:45

Location: Convention Hall A

GE Healthcare

Clinical experience with Ioflupane (123I) SPECT imaging in Parkinson's disease and latest PPMI research update

12:45-13:45

Location: Convention Hall C

Young Delegates Reception - Sunday, October 7

at the Renaissance Harbour View Hotel Hong Kong Sponsored by Acorda Therapeutics MDS invites all Young Delegates at the International Congress to attend the Young Delegates Reception. Join your colleagues at the Renaissance Harbour View Hotel for a networking event.





Acknowledgements

The International Congress of Parkinson's Disease and Movement Disorders® wishes to acknowledge the following commercial supporters:

Platinum Plus Level



Platinum Level













Medtronic



Gold Level





Silver Level





Bronze Level

Ipsen Innovation


Roche

Supporting Organization



The International Congress of Parkinson's Disease and Movement Disorders® Scientific Program is supported through unrestricted medical education grants from Abbott, Ipsen Innovation and Roche

STOP BY BOOTH L12



TO LEARN MORE ABOUT OUR WORK IN TIME-DEPENDENT BIOLOGY

Adamas and the Adamas logo are trademarks of Adamas Pharmaceuticals, Inc. or its related companies. © 2016 Adamas Pharmaceuticals, Inc. or its related companies. All rights reserved. UNB-0223 8/2018 ean Oslo congress 2019

5th Congress of the European Academy of Neurology

June 29 - July 2

THE CONGRESS **BENEFITS**

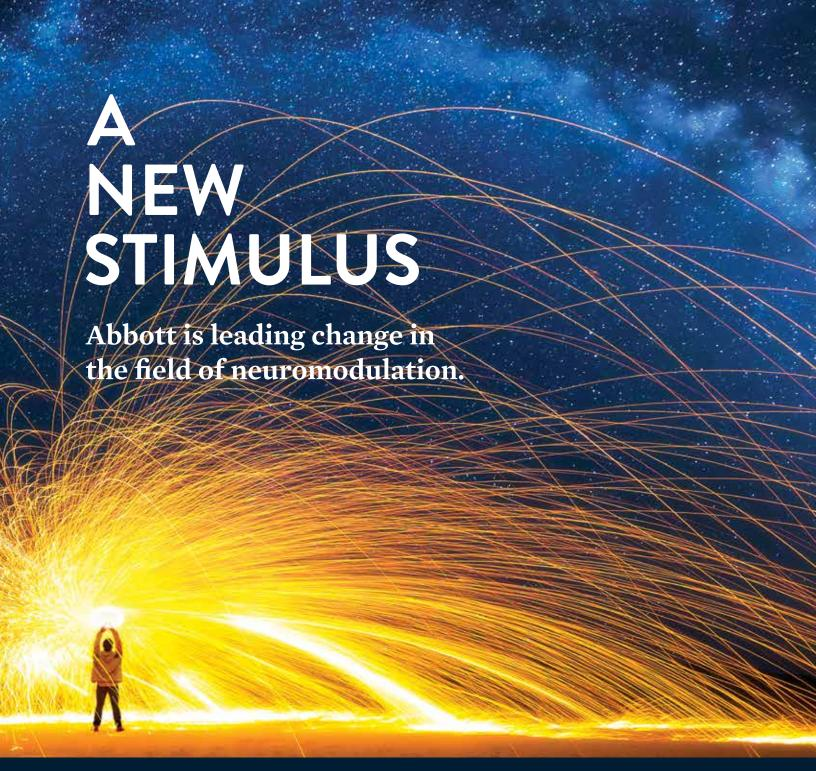
ean.org/join

Neuroinflammation

Science. Synergies. Solutions.



www.ean.org/oslo2019 #ean2019 **y** f ©



St. Jude Medical Infinity™ DBS system



Segmented directional lead



Upgradable, recharge-free IPG



Intuitive programming with touch screen iOS[‡] interface

One St. Jude Medical Dr., St. Paul, MN 55117 USA, Tel: 1 651 756 2000

SJM.com St. Jude Medical is now Abbott.

 ${\bf Rx}$ ${\bf Only}$ Visit the Abbott booth for Important Safety Information. Prior to using these devices, please review the clinician's manual for a complete listing of indications, contraindications, warnings, precautions, potential adverse events, and directions for use. The system is intended to be used with leads and associated extensions that are compatible with the system.

™ Indicates a trademark of the Abbott group of companies. ‡ Indicates a third party trademark, which is property

of its respective owner.

© 2018 Abbott. All Rights Reserved. 28429-SJM-INF-0618-0234 \mid Item approved for global use.





Pathophysiology of OFF:

Implications for Increasing Recognition of Motor Fluctuations

Friday, October 5, 2018 13:15-14:15 Lunch to be provided - optional

Hong Kong Convention and Exhibition Centre Convention Hall C

Program:

- Welcome & Introductions Stuart Isaacson, MD
- Non-motor Complications of PD Nobutaka Hattori, MD, PhD
- Gastrointestinal Dysfunction and Motor Fluctuations Stuart Isaacson, MD
- Panel Discussion

This is a non-CME program sponsored by Sunovion Pharmaceuticals Inc. and the speakers are consultants of Sunovion.



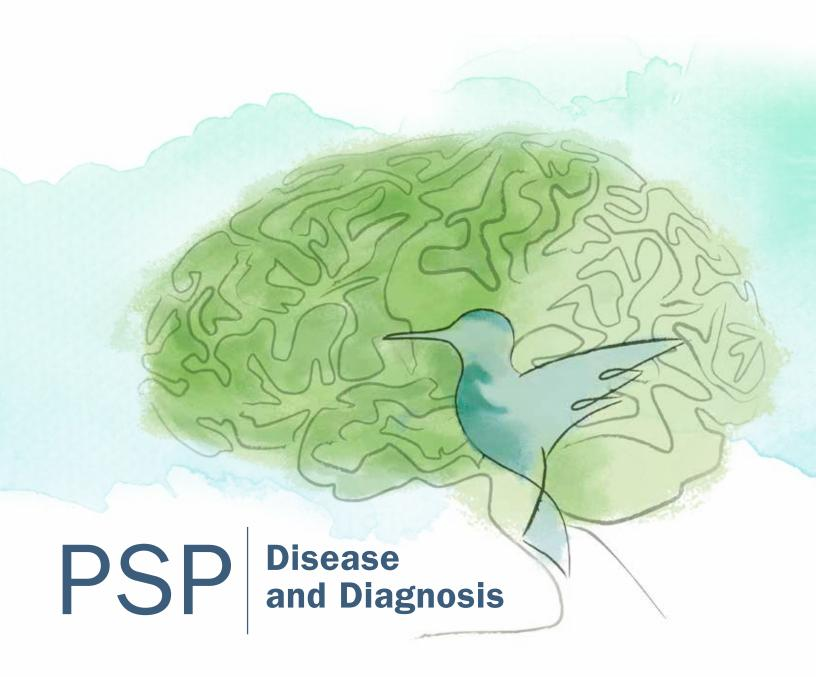
SUNOVION and 🏠 are registered trademarks of Sumitomo Dainippon Pharma Co., Ltd. Sunovion Pharmaceuticals Inc. is a U.S. subsidiary of Sumitomo Dainippon Pharma Co., Ltd. Sunovion Pharmaceuticals Inc., 84 Waterford Drive, Marlborough, MA 01752

www.acorda.com

IFE. SCIENCE ACØRDA

Acorda Therapeutics is committed to improving the lives of people with Parkinson's. We are proud to be a platinum sponsor at the 22nd International Congress of Parkinson's Disease and Movement Disorders.





Join us for an engaging panel discussion about **Progressive Supranuclear Palsy**

Convention Hall A, Level 1 Sunday, Oct. 7th, 12:45pm-1:45pm





For Patients with Parkinson's Disease



FP Pharmaceutical Corp. is pleased to be a supporter of the International Congress of Parkinson's Disease and Movement Disorders.

Hong Kong October 5 - 9, 2018

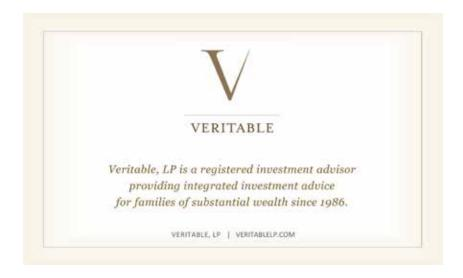
We dedicate ourselves to distribution of Selegiline in Japan.

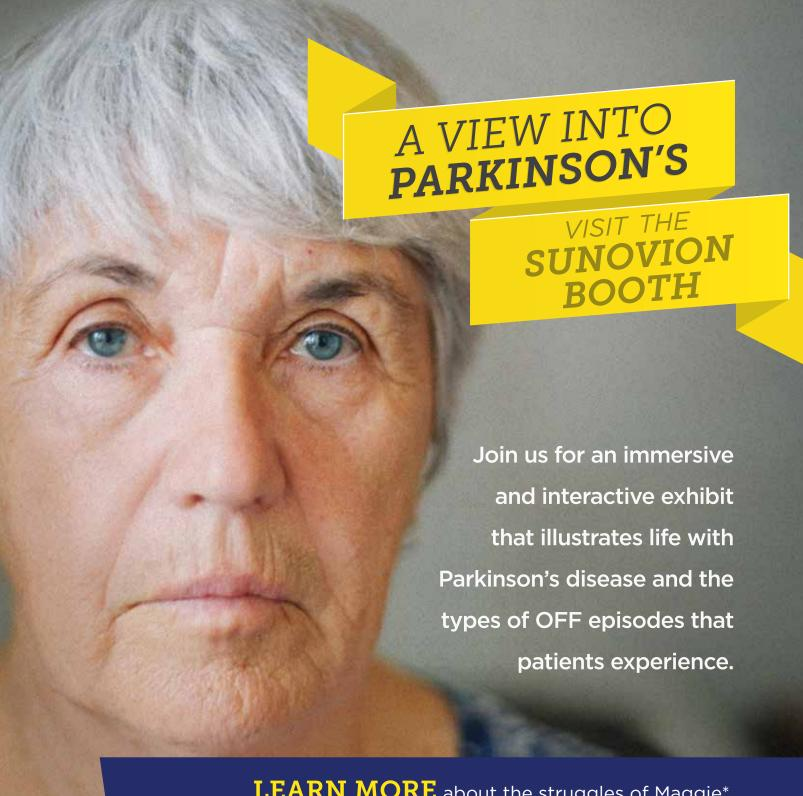
Fujimoto Pharmaceutical Group

FP Pharmaceutical Corp.

1-3-40 Nishiotsuka, Matsubara, Osaka, 580-0011 JAPAN

The International Parkinson and Movement Disorder Society acknowledges Veritable LP for their assistance in managing its investment portfolio.





LEARN MORE about the struggles of Maggie*, a patient with moderate-to-advanced Parkinson's disease, and the Little Big Things™ that may improve her daily life.

*Fictional patient for illustration only.



For every stages of idiopathic Parkinson's disease



*Neupro® is indicated for the treatment of the signs and symptoms of early-stage idiopathic Parkinson's disease as monotherapy or in combination with levodopa, over the course of the disease through to late stages when the effect of levodopa wears off or becomes inconsistent and fluctuations of the therapeutic effect occur (end of dose or on-off fluctuations)

References: 1. Neupro® [summary of product characteristics]. Shannon, County Clare, Ireland: UCB Pharma Ltd; 2012. 2. Trenkwalder C, Kies B, Rudzinska M, et al. Rotigotine effects on early morning motor function and sleep in Parkinson's disease: a double-blind, randomized, placebo-controlled study (RECOVER). Mov Disord. 2011;26(1):90-9. 3. Steiger M. Constant dopaminergic stimulation by transdermal delivery of dopaminergic drugs: a new treatment paradigm in Parkinson's disease. Fur J. Neurol. 2008;15:6-15.

Abbreviated prescribing information: Presentation: Neupro® is a thin, matrix-type square transdermal patch. Neupro® 2 mg/24 h transdermal patch releases 2 mg of rotigotine over 24 hours; 30 cm2 patch contains 3.5 mg of rotigotine. Neupro® 8 mg/24 h transdermal patch releases 8 mg of rotigotine over 24 hours; 30 cm2 patch contains 13.5 mg of rotigotine. Neupro® 8 mg/24 h transdermal patch releases 8 mg over 24 hours; 30 cm2 patch contains 13.5 mg of rotigotine. Neupro® 8 mg/24 h transdermal patch releases 8 mg over 24 hours; 30 cm2 patch contains 18 mg of rotigotine. Neupro® 6 mg/24 h transdermal patch releases 8 mg over 24 hours; 30 cm2 patch contains 18 mg of rotigotine. Neupro® 6 mg/24 h transdermal patch releases 8 mg over 24 hours; 30 cm2 patch contains 18 mg of rotigotine. Neupro® 6 mg/24 h transdermal patch releases 8 mg over 24 hours; 30 cm2 patch contains 18 mg of rotigotine. Neupro® 6 mg/24 h transdermal patch releases 8 mg over 24 hours; 30 cm2 patch contains 18 mg of rotigotine. Neupro® 6 mg/24 h transdermal patch releases 8 mg over 24 hours; 30 cm2 patch contains 18 mg of rotigotine. Neupro® 6 mg/24 h transdermal patch releases 9 mg of rotigotine. Neupro® 6 mg/24 h transdermal patch releases 9 mg of rotigotine. Neupro® 6 mg/24 h transdermal patch releases 9 mg of rotigotine. Neupro® 6 mg/24 h transdermal patch releases 9 mg of rotigotine. Neupro® 6 mg/24 h transdermal patch releases 9 mg of rotigotine. Neupro® 6 mg/24 h transdermal patch releases 9 mg of rotigotine. Neupro® 6 mg/24 h transdermal patch releases 9 mg of rotigotine. Neupro® 6 mg/24 h transdermal patch releases 9 mg of rotigotine. Neupro® 6 mg/24 h transdermal patch releases 9 mg of rotigotine. Neupro® 6 mg/24 h transdermal patch releases 9 mg of rotigotine. Neupro® 6 mg/24 h transdermal patch releases 9 mg of rotigotine. Neupro® 6 mg/24 h transdermal patch releases 9 mg of rotigotine. Neupro® 6 mg/24 h transdermal patch releases 9 mg of rotigotine. Neupro® 6 mg/24 h transdermal patch releases 9 mg of rotigotine. Neupro® 6 mg/24 h trans





UCB PHARMA (HONG KONG) LTD

香港九龍觀塘觀塘道388號創紀之城一期一座37樓3713-18室 Unit 3713-18, 37/F, Tower 1, Millennium City 1, 388 Kwun Tong Road Tel: (852) 2854 9333 Fax: (852) 2854 9111 www.ucb.com



Once daily dose for full 24 hours

Improves early morning motor function²

2X More likely to wake up ON vs placebo³

3X Greater improvement in sleep quality vs placebo²

3X Reduced in depressive symptoms²

9X Reduced in Pain²



*Neupro® is indicated for the treatment of the signs and symptoms of early-stage idiopathic Parkinson's disease as monotherapy or in combination with levodopa, over the course of the disease through to late stages when the effect of levodopa wears off or becomes inconsistent and fluctuations of the therapeutic effect occur (end of dose or on-off fluctuations)

References: 1. Steiger M. Constant dopaminergic stimulation by transdermal delivery of dopaminergic drugs: a new treatment paradigm in Parkinson's disease. Eur J Neurol. 2008;15:6–15. 2. Trenkwalder C, Kies B, Rudzinska M, et al. Rotigotine effects on early morning motor function and sleep in Parkinson's disease: a double-blind, randomized, placebo-controlled study (RECOVER). Mov Disord. 2011;26(1):90–9. 3. Lewitt PA, Lyons KE, Pahwa R. Advanced Parkinson disease treated with rotigotine transdermal system PREFER study. Neurology. 2007;68:1262–1267.

Abbreviated prescribing information: Presentation: Neupro® is a thin, matrix-type square transdermal patch. Neupro® 2 mg/24 h transdermal patch releases 2 mg of rotigotine over 24 hours; 30 cm2 patch contains 13.5 mg of rotigotine. Neupro® 8 mg/24 h transdermal patch releases 4 mg of rotigotine over 24 hours; 30 cm2 patch contains 13.5 mg of rotigotine. Neupro® 8 mg/24 h transdermal patch releases 5 mg over 24 hours; 30 cm2 patch contains 13.5 mg of rotigotine. Neupro® 8 mg/24 h transdermal patch releases 8 mg over 24 hours; 40 cm2 patch contains 18 mg of rotigotine. Neupro® 6 mg/24 h transdermal patch releases 8 mg over 24 hours; 40 cm2 patch contains 18 mg of rotigotine. Neupro® 6 mg/24 h transdermal patch releases 8 mg over 24 hours; 40 cm2 patch contains 18 mg of rotigotine. Neupro® 6 mg/24 h transdermal patch releases 8 mg over 24 hours; 40 cm2 patch contains 18 mg of rotigotine. Neupro® 6 mg/24 h transdermal patch releases 8 mg over 24 hours; 40 cm2 patch contains 18 mg of rotigotine. Neupro® 6 mg/24 h transdermal patch releases 6 mg of rotigotine. Neupro® 6 mg/24 h transdermal patch releases 9 mg of rotigotine. Neupro® 6 mg/24 h transdermal patch releases 9 mg of rotigotine. Neupro® 6 mg/24 h transdermal patch releases 9 mg of rotigotine. Neupro® 6 mg/24 h transdermal patch releases 9 mg of rotigotine. Neupro® 6 mg/24 h transdermal patch releases 9 mg of rotigotine. Neupro® 6 mg/24 h transdermal patch releases 9 mg of rotigotine. Neupro® 6 mg/24 h transdermal patch releases 9 mg of rotigotine. Neupro® 6 mg/24 h transdermal patch releases 9 mg of rotigotine. Neupro® 6 mg/24 h transdermal patch releases 9 mg of rotigotine. Neupro® 6 mg/24 h transdermal patch releases 9 mg of rotigotine over 24 hours of mg/24 h transdermal patch releases 9 mg of rotigotine over 24 hours of mg/24 h transdermal patch releases 9 mg of rotigotine over 24 hours of mg/24 h transdermal patch releases 9 mg/24 h transdermal patch releases 9 mg/24 h transdermal patch releases 10 mg/24 h transdermal patch releases 10 mg/24 h transderm





June 4-7, 2019

The 5th World Parkinson Congress offers a unique, international, interdisciplinary forum for all who are researching, treating, or living with Parkinson's disease.

www.WPC2019.org

IMPORTANT DATES

NOV. 23, 2018 ■ Abstract Deadline

DEC. 7, 2018

■ Travel Grants Deadline

JAN. 7, 2019

■ Video competition deadline

FEB. 27, 2019 ■ Early bird registration deadline





INTERNATIONAL PARKINSON AND MOVEMENT DISORDER SOCIETY, HONG KONG 2018

SATURDAY 6th **OCTOBER** 2018 12H45 - 13H45

PROFESSOR

WERNER POEWE INNSBRUCK, AUSTRIA

CHAIRMAN'S INTRODUCTION

PROFESSOR

MATTHEW STERN
PHILADELPHIA, UNITED STATES

LEVODOPA - CAN WE IMPROVE THE GOLD STANDARD?

PROFESSOR OLIVIER RASCOL **TOULOUSE, FRANCE**

OPICAPONE - EXPLOITING THE POTENTIAL OF COMT INHIBITION

PROFESSOR

DANIELA BERG KIEL, GERMANY

OPTIMISING DOPAMINERGIC THERAPY – A CASE-BASED PERSPECTIVE

ROUND TABLE DISCUSSION

TAKE YOUR PATIENTS ON A SMARTER DBS JOURNEY.

Unleash your DBS programming potential with the intuitive, insightful, secure **Clinician Programmer.**





Our clinician programmer makes a smarter journey possible with next-generation programming technology designed to build trust and confidence. With an intuitive interface, secure wireless connection, and streamlined access to patient data—you'll have all the support you need along the way.

Visit our booth to learn more about the new DBS Clinician Programer.

medtronic.com/dbstherapy

A prescription is required. Not everyone who receives DBS Therapy will receive the same results. DBS Therapy requires brain surgery which can have serious and sometimes fatal complications. Once implanted, DBS complications may require additional surgery. Medtronic DBS Therapy may cause new or worsening neurological or psychiatric symptoms. Patients should always discuss the potential risks and benefits of the therapy with a physician.





VERCISE™ Deep Brain Stimulation Systems

SIMPLY ADVANCED

STIMVIEW™ Technology makes directional programming intuitive and simple.*



*One click buttons make directional programming intuitive and simple.

Product available in the European Economic Area (EEA) only. Please check availability with your local sales representative or customer service.

Boston Scientific is a Global Company. Vercise Gevia is not currently licensed in accordance with Canadian Law.



Vercise DBS Lead-only system (before Stimulator is implanted) is MR conditional. An MRI examination can be conducted safely when all instructions in the supplemental manual ImageReady™ MRI Guidelines for Boston Scientific DBS Systems are followed.

The Vercise Parin Stimulation (DBS) System is indicated for use in unilateral or bilateral stimulation of the subthalamic nucleus (STN) or internal globus pallidus (GPi) for treatment of levodopa-responsive Parkinson's disease which is not adequately controlled with medication and also for treatment of intractable primary and secondary dystonia, for persons 7 years of age and older.

Thalamic stimulation using the Boston Scientific Vercise PC DBS System is indicated for the suppression of tremor not adequately controlled by medications in patients diagnosed with Essential Tremor or Parkinson's disease.

All cited trademarks are the property of their respective owners. CAUTION: The law restricts these devices to sale by or on the order of a physician. Indications, contraindications, warnings and instructions for use can be found in the product labeling supplied with each device. Information for the use only in countries with applicable health authority product registrations.

Not for distribution in France.

NM-393421-AB _JUN2017 © 2017 Boston Scientific Corporation or its affiliates. All rights reserved.